NOT MEASUREMENT SENSITIVE

### MIL-STD-498

5 December 1994
(PDF version)
Superseding
DOD-STD-2167A
29 February 1988
DOD-STD-7935A
31 October 1988
DOD-STD-1703(NS)

12 February 1987

MILITARY STANDARD

# **SOFTWARE DEVELOPMENT**

## AND DOCUMENTATION



AMSC NO. N7069 AREA: IPSC/MCCR

2. Beneficial comments (recommendations, additions, deletions) and any pertinent data which may be of use in improving this document should be addressed to SPAWAR 10-12, 2451 Crystal Drive (CPK-5), Arlington, VA 22245-5200. The comments may be submitted by letter or by using

the Standardization Document Improvement Proposal (DD Form 1426) appearing at the end of

and documentation suitable for the development of both weapon systems and Automated Information Systems. A conversion guide from these standards to MIL-STD-498 is provided in Appendix I. Other changes include improved compatibility with incremental and evolutionary

Foreword

FOREWORD

This Military Standard is approved for use by all Departments and Agencies of the

This standard merges DOD-STD-2167A and DOD-STD-7935A to define a set of activities

This standard can be applied in any phase of the system life cycle. It can be applied to

Page ii

MIL-STD-498

this document.

Department of Defense.

7935A, and DOD-STD-1703 (NS).

1.

3.

4.

(PDF version)

development models; improved compatibility with non-hierarchical design methods; improved compatibility with computer-aided software engineering (CASE) tools; alternatives to, and more flexibility in, preparing documents; clearer requirements for incorporating reusable software; introduction of software management indicators; added emphasis on software supportability; and improved links to systems engineering. This standard supersedes DOD-STD-2167A, DOD-STD-

For uniformity, the term "acquirer" is used for the organization requiring the technical effort, the term "developer" for the organization performing the technical effort, and the term "contract" for the agreement between them. The term "software development" is used as an inclusive term encompassing new development, modification, reuse, reengineering, maintenance, and all other activities resulting in software products.

contractors, subcontractors, or Government in-house agencies performing software development.

- 5. This standard is not intended to specify or discourage the use of any particular software development method. The developer is responsible for selecting software development methods.
- development method. The developer is responsible for selecting software development methods that support the achievement of contract requirements.

This standard implements the development and documentation processes of ISO/IEC DIS

ISO 9001 (Quality Systems) for software.7. This standard includes all activities pertaining to software development. It invokes no other standards. It can be applied on its own or supplemented with other standards, such as

12207. It interprets all applicable clauses in MIL-Q-9858A (Quality Program Requirements) and

- those identified in Section 6. If other standards are applied, the acquirer is responsible for resolving any conflicts that arise.
- 8. Data Item Descriptions (DIDs) applicable to this standard are listed in Section 6. These
- DIDs describe the information required by this standard.

  9. This standard and its Data Item Descriptions (DIDs) are meant to be tailored by the
- 9. This standard and its Data Item Descriptions (DIDs) are meant to be tailored by the acquirer to ensure that only necessary and cost-effective requirements are imposed on software development efforts. General tailoring guidance can be found in Section 6 and in DOD-HDBK-248. Tailoring guidance specific to this standard can be found in Appendixes G and H and in guidebooks and handbooks planned for this standard.

1.	1.1 1.2	Purpose Applicati 1.2.1 1.2.2 1.2.3 1.2.4	1	1 1 1 1 2 2
2.			D DOCUMENTS	
3.	DEF	INITIONS		1
4.	GEN 4.1 4.2	Software	EQUIREMENTS 8 development process 8 requirements for software development 8 Software development methods 8 Standards for software products 8 Reusable software products 8 4.2.3.1 Incorporating reusable software products 8 4.2.3.2 Developing reusable software products 9 Handling of critical requirements 9 4.2.4.1 Safety assurance 9 4.2.4.2 Security assurance 9 4.2.4.3 Privacy assurance 9 4.2.4.4 Assurance of other critical requirements 9 Computer hardware resource utilization 10 Recording rationale 10 Access for acquirer review 10	333333333333333333333333333333333333333
5.	DET 5.1	Project p 5.1.1 5.1.2 5.1.3 5.1.4 5.1.5 5.1.6	EQUIREMENTS 11  blanning and oversight 12  Software development planning 12  CSCI test planning 12  System test planning 12  Software installation planning 12  Software transition planning 12  Software transition planning 12  Following and updating plans 13  ning a software development environment 13  Software engineering environment 13  Software development library 13	2 2 2 3 3 3 3

	5.2.4	Software development files	13
	5.2.5	Non-deliverable software	13
5.3	System	requirements analysis	13
	5.3.1	Analysis of user input	14
	5.3.2	Operational concept	14
	5.3.3	System requirements	14
5.4	System	design	14
	5.4.1	System-wide design decisions	14
	5.4.2	System architectural design	14
5.5	Software	e requirements analysis	15
5.6		e design	15
	5.6.1	CSCI-wide design decisions	15
	5.6.2	CSCI architectural design	15
	5.6.3	CSCI detailed design	15
5.7	Software	e implementation and unit testing	16
	5.7.1	Software implementation	16
	5.7.2	Preparing for unit testing	16
	5.7.3	Performing unit testing	16
	5.7.4	Revision and retesting	16
	5.7.5	Analyzing and recording unit test results	16
5.8	Unit inte	egration and testing	16
	5.8.1	Preparing for unit integration and testing	17
	5.8.2	Performing unit integration and testing	17
	5.8.3	Revision and retesting	17
	5.8.4	Analyzing and recording unit integration and test results	17
5.9	CSCI qu	ualification testing	17
	5.9.1	Independence in CSCI qualification testing	17
	5.9.2	Testing on the target computer system	17
	5.9.3	Preparing for CSCI qualification testing	17
	5.9.4	Dry run of CSCI qualification testing	18
	5.9.5	Performing CSCI qualification testing	18
	5.9.6	Revision and retesting	18
	5.9.7	Analyzing and recording CSCI qualification test results	18
5.10	CSCI/H	WCI integration and testing	
	5.10.1	Preparing for CSCI/HWCI integration and testing	18
	5.10.2	Performing CSCI/HWCI integration and testing	18
	5.10.3	Revision and retesting	18
	5.10.4	Analyzing and recording CSCI/HWCI integration and test results	19
5.11	System	qualification testing	19
	5.11.1	Independence in system qualification testing	19
	5.11.2	Testing on the target computer system	19
	5.11.3	Preparing for system qualification testing	19
	5.11.4	Dry run of system qualification testing	19
	5.11.5	Performing system qualification testing	19
	5.11.6	Revision and retesting	19
	5.11.7	Analyzing and recording system qualification test results	

5.12		ng for software use	
	5.12.1	Preparing the executable software	
	5.12.2	Preparing version descriptions for user sites	
	5.12.3	Preparing user manuals	
		5.12.3.1 Software user manuals	
		5.12.3.2 Software input/output manuals	
		5.12.3.3 Software center operator manuals	
	5 40 4	5.12.3.4 Computer operation manuals	
- 40	5.12.4	Installation at user sites	
5.13	•	ng for software transition	
	5.13.1	Preparing the executable software	
	5.13.2	Preparing source files	
	5.13.3	Preparing version descriptions for the support site	
	5.13.4	Preparing the "as built" CSCI design and related information	
	5.13.5	Updating the system design description	
	5.13.6	Preparing support manuals	
		5.13.6.1 Computer programming manuals	
		5.13.6.2 Firmware support manuals	
	5.13.7	Transition to the designated support site	
5.14		e configuration management	
	5.14.1	Configuration identification	
	5.14.2	Configuration control	
	5.14.3	Configuration status accounting	
	5.14.4	Configuration audits	
	5.14.5	Packaging, storage, handling, and delivery	23
5.15	Software	e product evaluation	
	5.15.1	In-process and final software product evaluations	24
	5.15.2	Software product evaluation records	
	5.15.3	Independence in software product evaluation	24
5.16	Software	e quality assurance	
	5.16.1	Software quality assurance evaluations	
	5.16.2	Software quality assurance records	
	5.16.3	Independence in software quality assurance	
5.17	Correcti	ve action	
	5.17.1	Problem/change reports	25
	5.17.2	Corrective action system	25
5.18	Joint ted	chnical and management reviews	25
	5.18.1	Joint technical reviews	26
	5.18.2	Joint management reviews	26
5.19	Other ad	ctivities	26
	5.19.1	Risk management	26
	5.19.2	Software management indicators	27
	5.19.3	Security and privacy	27
	5.19.4	Subcontractor management	
	5.19.5	Interface with software IV&V agents	
	5.19.6	Coordination with associate developers	
	5.19.7	Improvement of project processes	

6. NO 6.1 6.2 6.3 6.4 6.5 6.6 6.7 6.8	Intended use Data requirements Relationship between standard and CDRL Delivery of tool contents Tailoring guidance Cost/schedule reporting Related standardization documents Subject term (key word) listing		
	APPENDIXES	_	
<u>Appen</u>	<u>dix</u>	<u>Pa</u>	<u>ige</u>
Α	LIST OF ACRONYMS		32 32
В	INTERPRETING MIL-STD-498 FOR INCORPORATION OF REUSA SOFTWARE PRODUCTS  B.1 Scope  B.2 Applicable documents  B.3 Evaluating reusable software products  B.4 Interpreting MIL-STD-498 activities for reusable software products		33 33
С	CATEGORY AND PRIORITY CLASSIFICATIONS FOR PROBLEM REPORTING C.1 Scope C.2 Applicable documents C.3 Classification by category C.4 Classification by priority		36
D	SOFTWARE PRODUCT EVALUATIONS  D.1 Scope		
E	CANDIDATE JOINT MANAGEMENT REVIEWS  E.1 Scope		

F	CANDIE F.1 F.2 F.3	Scope	16 16 16 16
G		Scope4Applicable documents4Candidate program strategies4Selecting an appropriate program strategy4Relationship of MIL-STD-498 to program strategies4	17 17 17 17 18 18
Н	GUIDAN H.1 H.2 H.3 H.4 H.5 H.6	Ordering deliverables	56 56 56 56
I	CONVE I.1 I.2 I.3 I.4		57
INDEX .			31

<u>Figure</u>	<u>Page</u>
1	One possible mapping of MIL-STD-498 activities to multiple builds 11
2	Related standardization documents
3	Interpreting MIL-STD-498 for incorporation of reusable software 34
4	Categories to be used for classifying problems in software products 37
5	Priorities to be used for classifying problems
6	Software products and associated evaluation criteria
7	Key features of three DOD program strategies
8	Sample risk analysis for determining the appropriate program strategy 49
9	One possible way of applying MIL-STD-498 to the Grand Design program strategy
10	One possible way of applying MIL-STD-498 to the Incremental program strategy
11	One possible way of applying MIL-STD-498 to the Evolutionary program strategy
12	One possible way of applying MIL-STD-498 to a reengineering project 53
13	Example of build planning for a MIL-STD-498 project
14	Mapping of key terms 57
15	Mapping of DOD-STD-7935A DIDs to MIL-STD-498 DIDs
16	Mapping of DOD-STD-2167A DIDs to MIL-STD-498 DIDs 59
17	Mapping of MIL-STD-498 DIDs to DOD-STD-2167A and DOD-STD-7935A DIDs

MIL-STD-498 1. Scope Page 1 (PDF version)

#### 1. SCOPE

- Purpose. The purpose of this standard is to establish uniform requirements for software 1.1 development and documentation.
- 1.2 Application. MIL-STD-498 is intended to be applied as follows.

Organizations and agreements.

1.2.1

This standard can be applied to contractors, subcontractors, or Government in-house agencies performing software development. uniformity, the term "acquirer" is used for the organization requiring the technical effort, "developer" for the organization performing the technical effort, "contract" for the agreement between these parties, "Statement of Work" (SOW) for the list of tasks to be performed by the developer, "Contract Data Requirements List" (CDRL) for the list of deliverable software products, and "subcontractor" for any organization tasked by the developer to perform part of the required effort. "Software development" is used as an inclusive term encompassing new development, modification, reuse, reengineering, maintenance, and all other activities resulting in software products.

1.2.2 <u>Contract-specific application</u>. This standard is invoked by citing it on a contract. It applies

- to each software product and to each type of software covered by the contract, regardless of storage medium, to the extent specified in the contract. Examples of types of software include deliverable versus non-deliverable, software designed to meet user needs versus software in the engineering and test environments, and software designed to meet one user need versus software designed to meet another. The acquirer is expected to specify the types of software to which the standard applies and to tailor the standard appropriately for each type of software. If the standard is invoked without such a statement of selective application, it will be understood to apply in its entirety to all deliverable software, with requirements concerning the software development environment applicable to the software development environment for the deliverable software. While this standard is written in terms of Computer Software Configuration Items (CSCIs), it may be applied to software not designated as a CSCI, with the term "CSCI" interpreted appropriately. Software installed in firmware is subject to all of the aforementioned provisions. This standard does not apply to the hardware element of firmware.
- Tailoring. This standard and its Data Item Descriptions (DIDs) are meant to be tailored for each type of software to which they are applied. While tailoring is the responsibility of the acquirer, suggested tailoring may be provided by prospective and selected developers. General tailoring guidance can be found in Section 6 and in DOD-HDBK-248. Tailoring guidance specific to this standard can be found in Appendixes G and H and in guidebooks and handbooks planned for this standard.
- Interpretation of selected terms. The following terms have a special interpretation as used in this standard.
- 1.2.4.1 Interpretation of "system". The following interpretations apply:
  - a. The term "system," as used in this standard, may mean: (1) a hardware-software system (for example, a radar system) for which this standard covers only the software portion, or (2) a software system (for example, a payroll system) for which this standard governs overall development.

MIL-STD-498	B (PDF version)	1. Scope	Page 2
b. If a sy	stem consists of sub	systems, all requirements in this	standard concerning systems

- b. If a system consists of subsystems, all requirements in this standard concerning systems apply to the subsystems as well. If a contract is based on alternatives to systems and subsystems, such as complex items, the requirements in this standard concerning the system and its specification apply to these alternatives and their specifications.
- system and its specification apply to these alternatives and their specifications.

  1.2.4.2 <u>Interpretation of "participate" in system development</u>. The term "participate" in paragraphs regarding system-level activities is to be interpreted as follows: If the software covered by this standard is part of a hardware-software system for which this standard covers only the software portion, the term "participate" is to be interpreted as "take part in, as described
- constitute a system, the term "participate" is to be interpreted as "be responsible for."

  1.2.4.3 Interpretation of "develop," "define," etc. Throughout this standard, requirements to "develop," "define," "establish," or "identify" information are to be interpreted to include new development, modification, reuse, reengineering, maintenance, or any other activity or combination of activities resulting in software products.

Throughout this standard, requirements to "record"

Interpretation of "record".

in the software development plan." If the software (possibly with its computers) is considered to

copy or electronic documents, and data recorded in computer-aided software engineering (CASE) and project management tools.

1.3 Order of precedence. In the event of conflict between the requirements of this standard

information are to be interpreted to mean "set down in a manner that can be retrieved and viewed." The result may take many forms, including, but not limited to, hand-written notes, hard-

and other applicable standardization documents, the acquirer is responsible for resolving the conflicts.

MIL-STD-498 (PDF version) 2. Referenced

### 2. Referenced Documents

This section does not apply to this standard, since no documents are referenced in Sections 3, 4, or 5. Section 6 contains a list of standardization documents that may be used with this standard.

2. REFERENCED DOCUMENTS

Page 3

MIL-STD-498 (PDF version)

meet contractual requirements.

Note:

3.6

3. Definitions

3. DEFINITIONS

In addition to the definitions provided here, Section 1 describes MIL-STD-498's interpretation or special usage of the following terms: acquirer, contract, Contract Data Requirements List, define, develop, developer, establish, identify, participate, record, software

Page 4

- development, Statement of Work, subcontractor, subsystem, and system. 3.1 Acceptance. An action by an authorized representative of the acquirer by which the
- acquirer assumes ownership of software products as partial or complete performance of a contract. 3.2 Acquirer. An organization that procures software products for itself or another
- organization. 3.3 Approval. Written notification by an authorized representative of the acquirer that a developer's plans, design, or other aspects of the project appear to be sound and can be used as the basis for further work. Such approval does not shift responsibility from the developer to
- Architecture. The organizational structure of a system or CSCI, identifying its components, 3.4 their interfaces, and a concept of execution among them.
- 3.5 Associate developer. An organization that is neither prime contractor nor subcontractor to the developer, but who has a development role on the same or related system or project.

Behavioral design. The design of how an overall system or CSCI will behave, from a

- user's point of view, in meeting its requirements, ignoring the internal implementation of the system or CSCI. This design contrasts with architectural design, which identifies the internal components of the system or CSCI, and with the detailed design of those components. 3.7 Build. (1) A version of software that meets a specified subset of the requirements that the
- completed software will meet. (2) The period of time during which such a version is developed. Note: The relationship of the terms "build" and "version" is up to the developer; for example, it may take several versions to reach a build, a build may be released in several parallel versions (such as to different sites), or the terms may be used as synonyms.
- Computer database. See database. 3.8
- 3.9 Computer hardware. Devices capable of accepting and storing computer data, executing a systematic sequence of operations on computer data, or producing control outputs. Such devices can perform substantial interpretation, computation, communication, control, or other logical functions.
- Computer program. A combination of computer instructions and data definitions that 3.10 enable computer hardware to perform computational or control functions.
- 3.11 Computer software. See software.

3.12 Computer Software Configuration Item (CSCI). An aggregation of software that satisfies an end use function and is designated for separate configuration management by the acquirer. CSCIs are selected based on tradeoffs among software function, size, host or target computers, developer, support concept, plans for reuse, criticality, interface considerations, need to be separately documented and controlled, and other factors.

3.13 Configuration Item. An aggregation of hardware, software, or both that satisfies an end use function and is designated for separate configuration management by the acquirer.

3.14 Database. A collection of related data stored in one or more computerized files in a manner that can be accessed by users or computer programs via a database management system.

3. Definitions

Page 5

MIL-STD-498

3.16

3.21

(PDF version)

units and logic to use to satisfy the requirements.

3.15 <u>Database management system</u>. An integrated set of computer programs that provide the capabilities needed to establish, modify, make available, and maintain the integrity of a database.

Deliverable software product. A software product that is required by the contract to be

delivered to the acquirer or other designated recipient.

3.17 <u>Design</u>. Those characteristics of a system or CSCI that are selected by the developer in response to the requirements. Some will match the requirements; others will be elaborations of

requirements, such as definitions of all error messages in response to a requirement to display error messages; others will be implementation related, such as decisions about what software

- 3.18 <u>Developer</u>. An organization that develops software products ("develops" may include new development, modification, reuse, reengineering, maintenance, or any other activity that results in software products). The developer may be a contractor or a Government agency.
- 3.19 <u>Document/documentation</u>. A collection of data, regardless of the medium on which it is recorded, that generally has permanence and can be read by humans or machines.
- $3.20~\underline{\text{Evaluation}}.$  The process of determining whether an item or activity meets specified criteria.

Firmware. The combination of a hardware device and computer instructions and/or

3.22 <u>Hardware Configuration Item (HWCI)</u>. An aggregation of hardware that satisfies an end use function and is designated for separate configuration management by the acquirer.

computer data that reside as read-only software on the hardware device.

- 3.23 <u>Independent verification and validation (IV&V)</u>. Systematic evaluation of software products and activities by an agency that is not responsible for developing the product or performing the activity being evaluated. IV&V is not within the scope of this standard.
- 3.24 <u>Interface</u>. In software development, a relationship among two or more entities (such as CSCI-CSCI, CSCI-HWCI, CSCI-user, or software unit-software unit) in which the entities share, provide, or exchange data. An interface is not a CSCI, software unit, or other system component; it is a relationship among them.

MIL-STD-498 (PDF version) 3. Definitions Page 6
3.25 Joint review. A process or meeting involving representatives of both the acquirer and the

- developer, during which project status, software products, and/or project issues are examined and discussed.
- 3.26 <u>Non-deliverable software product</u>. A software product that is not required by the contract to be delivered to the acquirer or other designated recipient.
- 3.27 <u>Process</u>. An organized set of activities performed for a given purpose; for example, the software development process.
- 3.28 Qualification testing. Testing performed to demonstrate to the acquirer that a CSCI or a system meets its specified requirements.
- 3.29 Reengineering. The process of examining and altering an existing system to reconstitute it in a new form. May include reverse engineering (analyzing a system and producing a representation at a higher level of abstraction, such as design from code), restructuring (transforming a system from one representation to another at the same level of abstraction),

redocumentation (analyzing a system and producing user or support documentation), forward engineering (using software products derived from an existing system, together with new requirements, to produce a new system), retargeting (transforming a system to install it on a different target system), and translation (transforming source code from one language to another

- or from one version of a language to another).

  3.30 Requirement. (1) A characteristic that a system or CSCI must possess in order to be
- acceptable to the acquirer. (2) A mandatory statement in this standard or another portion of the contract.

uses, or one developed specifically to be usable on multiple projects or in multiple roles on one project. Examples include, but are not limited to, commercial off-the-shelf software products, acquirer-furnished software products, software products in reuse libraries, and pre-existing

Reusable software product. A software product developed for one use but having other

3.31

- developer software products. Each use may include all or part of the software product and may involve its modification. This term can be applied to any software product (for example, requirements, architectures, etc.), not just to software itself.
- 3.32 <u>Software</u>. Computer programs and computer databases. Note: Although some definitions of software include documentation, MIL-STD-498 limits the definition to computer programs and computer databases in accordance with Defense Federal Acquisition Regulation Supplement
- 227.401.
   3.33 <u>Software development</u>. A set of activities that results in software products. Software development may include new development, modification, reuse, reengineering, maintenance, or any other activities that result in software products.
- 3.34 <u>Software development file (SDF)</u>. A repository for material pertinent to the development of a particular body of software. Contents typically include (either directly or by reference) considerations, rationale, and constraints related to requirements analysis, design, and implementation; developer-internal test information; and schedule and status information.

MIL-STD-498 Definitions Page 7 (PDF version) Software development library (SDL). A controlled collection of software, documentation, other intermediate and final software products, and associated tools and procedures used to facilitate the orderly development and subsequent support of software. Software development process. An organized set of activities performed to translate user 3.36 needs into software products. 3.37 Software engineering. In general usage, a synonym for software development. As used in this standard, a subset of software development consisting of all activities except qualification testing. The standard makes this distinction for the sole purpose of giving separate names to the software engineering and software test environments. Software engineering environment. The facilities, hardware, software, firmware, 3.38 procedures, and documentation needed to perform software engineering. Elements may include

- but are not limited to computer-aided software engineering (CASE) tools, compilers, assemblers, linkers, loaders, operating systems, debuggers, simulators, emulators, documentation tools, and database management systems.

  3.39 Software product. Software or associated information created, modified, or incorporated
- to satisfy a contract. Examples include plans, requirements, design, code, databases, test information, and manuals.

  3.40 <u>Software quality</u>. The ability of software to satisfy its specified requirements.
- 3.41 <u>Software support</u>. The set of activities that takes place to ensure that software installed for operational use continues to perform as intended and fulfill its intended role in system operation. Software support includes software maintenance, aid to users, and related activities.
- 3.42 <u>Software system</u>. A system consisting solely of software and possibly the computer equipment on which the software operates.
   3.43 <u>Software test environment</u>. The facilities, hardware, software, firmware, procedures, and documentation needed to perform qualification, and possibly other, testing of software. Elements
- may include but are not limited to simulators, code analyzers, test case generators, and path analyzers, and may also include elements used in the software engineering environment.

  3.44 Software transition. The set of activities that enables responsibility for software
- development to pass from one organization, usually the organization that performs initial software development, to another, usually the organization that will perform software support.

  3.45 Software unit. An element in the design of a CSCI; for example, a major subdivision of a CSCI, a component of that subdivision, a class, object, module, function, routine, or database.
- a CSCI, a component of that subdivision, a class, object, module, function, routine, or database. Software units may occur at different levels of a hierarchy and may consist of other software units. Software units in the design may or may not have a one-to-one relationship with the code and data entities (routines, procedures, databases, data files, etc.) that implement them or with the computer files containing those entities.

  3.46 Support (of software). See software support.
- 3.47 <u>Transition (of software)</u>. See software transition.
- 3.48 <u>Definitions of acronyms used in this standard</u>. See Appendix A.

(PDF version) 4. General Requirements

#### 4. GENERAL REQUIREMENTS

Page 8

4.1 Software development process. The developer shall establish a software development process consistent with contract requirements. The software development process shall include the following major activities, which may overlap, may be applied iteratively, may be applied differently to different elements of software, and need not be performed in the order listed below. Appendix G provides examples. The developer's software development process shall be described in the software development plan.

- a. Project planning and oversight (section 5.1)
- b. Establishing a software development environment (5.2)
- c. System requirements analysis (5.3)
- d. System design (5.4)

MIL-STD-498

- e. Software requirements analysis (5.5) Software design (5.6) f.
- g. Software implementation and unit testing (5.7)
- h. Unit integration and testing (5.8)
- i. CSCI qualification testing (5.9)
- CSCI/HWCI integration and testing (5.10) j. k. System qualification testing (5.11)
- Preparing for software use (5.12) ١.
- m. Preparing for software transition (5.13)
- n. Integral processes:
  - 1) Software configuration management (5.14) 2) Software product evaluation (5.15)
  - 3) Software quality assurance (5.16)
  - - 4) Corrective action (5.17)
  - 5) Joint technical and management reviews (5.18)
  - 6) Other activities (5.19)
- 4.2 General requirements for software development. The developer shall meet the following general requirements in carrying out the detailed requirements in section 5 of this standard.
- Software development methods. The developer shall use systematic, documented methods for all software development activities. These methods shall be described in, or referenced from, the software development plan.
- Standards for software products. The developer shall develop and apply standards for representing requirements, design, code, test cases, test procedures, and test results. These standards shall be described in, or referenced from, the software development plan.
- 4.2.3 Reusable software products. The developer shall meet the following requirements.
- Incorporating reusable software products. The developer shall identify and evaluate 4.2.3.1 reusable software products for use in fulfilling the requirements of the contract. The scope of the search and the criteria to be used for evaluation shall be as described in the software development plan. Reusable software products that meet the criteria shall be used where practical. Appendix B provides required and candidate criteria and interprets this standard for incorporation of reusable software products. Incorporated software products shall meet the data rights requirements in the contract.

MIL-STD-498 4. General Requirements (PDF version)

4.2.3.2

carried out.

Page 9 Developing reusable software products. During the course of the contract, the

developer shall identify opportunities for developing software products for reuse and shall evaluate the benefits and costs of these opportunities. Opportunities that provide cost benefits and are compatible with program objectives shall be identified to the acquirer. Note: In addition, the developer may be required by the contract to develop software products

specifically for reuse.

- Handling of critical requirements. The developer shall meet the following requirements.
- 4.2.4.1 Safety assurance. The developer shall identify as safety-critical those CSCIs or portions thereof whose failure could lead to a hazardous system state (one that could result in unintended death, injury, loss of property, or environmental harm). If there is such software, the
- developer shall develop a safety assurance strategy, including both tests and analyses, to assure that the requirements, design, implementation, and operating procedures for the identified software minimize or eliminate the potential for hazardous conditions. The strategy shall include a software safety program, which shall be integrated with the system safety program if one exists. The developer shall record the strategy in the software development plan, implement the strategy, and produce evidence, as part of required software products, that the safety assurance strategy has been carried out.
- 4.2.4.2 Security assurance. The developer shall identify as security-critical those CSCIs or portions thereof whose failure could lead to a breach of system security. If there is such software, the developer shall develop a security assurance strategy to assure that the requirements, design, implementation, and operating procedures for the identified software minimize or eliminate the potential for breaches of system security. The developer shall record the strategy in the software development plan, implement the strategy, and produce evidence, as part of required software products, that the security assurance strategy has been carried out.
- 4.2.4.3 Privacy assurance. The developer shall identify as privacy-critical those CSCIs or portions thereof whose failure could lead to a breach of system privacy. If there is such software, the developer shall develop a privacy assurance strategy to assure that the requirements, design, implementation, and operating procedures for the identified software minimize or eliminate the potential for breaches of system privacy. The developer shall record the strategy in the software development plan, implement the strategy, and produce evidence, as part of required software products, that the privacy assurance strategy has been carried out.
- Assurance of other critical requirements. If a system relies on software to satisfy other requirements deemed critical by the contract or by system specifications, the developer shall identify those CSCIs or portions thereof whose failure could lead to violation of those critical requirements; develop a strategy to assure that the requirements, design, implementation, and operating procedures for the identified software minimize or eliminate the potential for such violations; record the strategy in the software development plan; implement the strategy; and produce evidence, as part of required software products, that the assurance strategy has been

MIL-STD-498 (PDF version) 4. General Requirements

4.2.5 <u>Computer hardware resource utilization</u>. The developer shall analyze contract requirements concerning computer hardware resource utilization (such as maximum allowable use of processor capacity, memory capacity, input/output device capacity, auxiliary storage device capacity, and communications/network equipment capacity). The developer shall allocate computer hardware resources among the CSCIs, monitor the utilization of these resources for the duration of the contract, and reallocate or identify the need for additional resources as necessary to meet contract requirements.

Page 10

- 4.2.6 Recording rationale. The developer shall record rationale that will be useful to the support agency for key decisions made in specifying, designing, implementing, and testing the software. The rationale shall include trade-offs considered, analysis methods, and criteria used to make the decisions. The rationale shall be recorded in documents, code comments, or other media that will transition to the support agency. The meaning of "key decisions" and the approach for providing the rationale shall be described in the software development plan.
- 4.2.7 <u>Access for acquirer review</u>. The developer shall provide the acquirer or its authorized representative access to developer and subcontractor facilities, including the software engineering and test environments, for review of software products and activities required by the contract.

MIL-STD-498

Builds

#### 5. DETAILED REQUIREMENTS

The order of the requirements in this section is not intended to specify the order in which they must be carried out. Many of the activities may be ongoing at one time; different software products may proceed at different paces; and activities specified in early subsections may depend on input from activities in later subsections. If the software is developed in multiple builds, some activities may be performed in every build, others may be performed only in selected builds, and activities and software products may not be complete until several or all builds are accomplished. Figure 1 provides an example of how each activity may be applied in one or more builds. Non-mandatory notes throughout section 5 tell how to interpret each activity on a project involving multiple builds. A project involving a single build will accomplish all required activities in that build. Appendix G provides guidance for planning builds, determining which activities apply to each build, and scheduling these activities.

		Dullus			
Activity	Build 1	Build 2	Build 3	Build 4	
5.1 Project planning and oversight	х	х	х	х	
5.2 Establishing a software development environment	х	х	х	х	
5.3 System requirements analysis	х	х			
5.4 System design	х	х	х		
5.5 Software requirements analysis	х	х	х	х	
5.6 Software design	х	х	х	х	
5.7 Software implementation and unit testing	х	х	х	х	
5.8 Unit integration and testing	х	х	х	х	
5.9 CSCI qualification testing		х	х	х	
5.10 CSCI/HWCI integration and testing		х	х	х	
5.11 System qualification testing			х	х	
5.12 Preparing for software use	х	х	х	х	
5.13 Preparing for software transition				х	
Integral processes:					
5.14 Software configuration management	х	х	х	х	
5.15 Software product evaluation	х	х	х	х	
5.16 Software quality assurance	х	х	х	х	
5.17 Corrective action	х	х	х	х	
5.18 Joint technical and management reviews	х	х	х	х	
5.19 Other activities	x	х	х	х	

FIGURE 1. One possible mapping of MIL-STD-498 activities to multiple builds.

Project planning and oversight.

oversight in accordance with the following requirements.

iled Requirements Page 12

The developer shall perform project planning and

Note: If a system or CSCI is developed in multiple builds, planning for each build should be interpreted to include: a) overall planning for the contract, b) detailed planning for the current build, and c) planning for future builds covered under the contract to a level of detail compatible with the information available.

5.1.1 <u>Software development planning</u>. The developer shall develop and record plans for conducting the activities required by this standard and by other software-related requirements in the contract. This planning shall be consistent with system-level planning and shall include all applicable items in the Software Development Plan (SDP) DID (see 6.2).

required; 2) Use the DID as a checklist of items to be covered in the planning or engineering activity; and 3) Permit representations other than traditional documents for recording the information (e.g., computer-aided software engineering (CASE) tools).

Note 2: If the CDRL specifies delivery of the information generated by this or any other paragraph, the developer is required to format, assemble, mark, copy, and distribute the

deliverable in accordance with the CDRL. This task is recognized to be separate from the task of generating and recording the required information and to require additional time and

Note 1: The wording here and throughout MIL-STD-498 is designed to: 1) Emphasize that the development and recording of planning and engineering information is an intrinsic part of the software development process, to be performed regardless of whether a deliverable is

effort on the part of the developer.

Note 3: The software development plan covers all activities required by this standard. Portions of the plan may be bound or maintained separately if this approach enhances the usability of the information. Examples include separate plans for software quality assurance.

usability of the information. Examples include separate plans for software quality assurance and software configuration management.

- 5.1.2 <u>CSCI test planning</u>. The developer shall develop and record plans for conducting CSCI qualification testing. This planning shall include all applicable items in the Software Test Plan (STP) DID (see 6.2).
- 5.1.3 <u>System test planning</u>. The developer shall participate in developing and recording plans for conducting system qualification testing. For software systems, this planning shall include all applicable items in the Software Test Plan (STP) DID (see 6.2). (The intent for software systems is a single software test plan covering both CSCI and system qualification testing.)
- 5.1.4 <u>Software installation planning</u>. The developer shall develop and record plans for performing software installation and training at the user sites specified in the contract. This
- planning shall include all applicable items in the Software Installation Plan (SIP) DID (see 6.2).

  5.1.5 <u>Software transition planning</u>. The developer shall identify all software development resources that will be needed by the support agency to fulfill the support concept specified in the contract. The developer shall develop and record plans identifying these resources and describing the approach to be followed for transitioning deliverable items to the support agency. This planning shall include all applicable items in the Software Transition Plan (STrP) DID (see 6.2).

MIL-STD-498 5. Detailed Requirements (PDF version)

The developer shall maintain the SDL for the duration of the contract.

appropriate SDFs and shall maintain the SDFs for the duration of the contract.

updates to plans shall be subject to acquirer approval.

environment needed to complete that build.

5.2

Page 13 5.1.6 Following and updating plans. Following acquirer approval of any of the plans in this

Software engineering environment. The developer shall establish, control, and maintain 5.2.1 a software engineering environment to perform the software engineering effort. The developer shall ensure that each element of the environment performs its intended functions. Software test environment. The developer shall establish, control, and maintain a software 5.2.2 test environment to perform qualification, and possibly other, testing of software. The developer shall ensure that each element of the environment performs its intended functions. 5.2.3 Software development library. The developer shall establish, control, and maintain a software development library (SDL) to facilitate the orderly development and subsequent support of software. The SDL may be an integral part of the software engineering and test environments.

section, the developer shall conduct the relevant activities in accordance with the plan. The developer's management shall review the software development process at intervals specified in the software development plan to assure that the process complies with the contract and adheres to the plans. With the exception of developer-internal scheduling and related staffing information,

software development environment in accordance with the following requirements.

Establishing a software development environment. The developer shall establish a

development environment in each build should be interpreted to mean establishing the

If a system or CSCI is developed in multiple builds, establishing the software

development of deliverable software as long as the operation and support of the deliverable software after delivery to the acquirer do not depend on the non-deliverable software or provision is made to ensure that the acquirer has or can obtain the same software. The developer shall ensure that all non-deliverable software used on the project performs its intended functions.

Non-deliverable software. The developer may use non-deliverable software in the

5.2.4 Software development files. The developer shall establish, control, and maintain a software development file (SDF) for each software unit or logically related group of software units, for each CSCI, and, as applicable, for logical groups of CSCIs, for subsystems, and for the overall system. The developer shall record information about the development of the software in

5.3 System requirements analysis. The developer shall participate in system requirements analysis in accordance with the following requirements.

Note: If a system is developed in multiple builds, its requirements may not be fully defined The developer's planning should identify the subset of system until the final build. requirements to be defined in each build and the subset to be implemented in each build. System requirements analysis for a given build should be interpreted to mean defining the system requirements so identified for that build.

MIL-STD-498 5. Detailed Requirements (PDF version)

5.4

Page 14 Analysis of user input. The developer shall participate in analyzing user input provided

- by the acquirer to gain an understanding of user needs. This input may take the form of need statements, surveys, problem/change reports, feedback on prototypes, interviews, or other user input or feedback.
- 5.3.2 Operational concept. The developer shall participate in defining and recording the operational concept for the system. The result shall include all applicable items in the Operational Concept Description (OCD) DID (see 6.2).
- 5.3.3 System requirements. The developer shall participate in defining and recording the requirements to be met by the system and the methods to be used to ensure that each requirement has been met. The result shall include all applicable items in the System/Subsystem

Specification (SSS) DID (see 6.2). Depending on CDRL provisions, requirements concerning system interfaces may be included in the SSS or in interface requirements specifications (IRSs).

Note: If a system consists of subsystems, the activity in 5.3.3 is intended to be performed iteratively with the activities in 5.4 (System design) to define system requirements, design the system and identify its subsystems, define the requirements for those subsystems, design the subsystems and identify their components, and so on.

following requirements. Note: If a system is developed in multiple builds, its design may not be fully defined until the final build. The developer's planning should identify the portion of the system design to be

System design. The developer shall participate in system design in accordance with the

defined in each build. System design for a given build should be interpreted to mean defining the portion of the system design identified for that build. System-wide design decisions. The developer shall participate in defining and recording

system-wide design decisions (that is, decisions about the system's behavioral design and other decisions affecting the selection and design of system components). The result shall include all applicable items in the system-wide design section of the System/Subsystem Design Description (SSDD) DID (see 6.2). Depending on CDRL provisions, design pertaining to interfaces may be

- included in the SSDD or in interface design descriptions (IDDs) and design pertaining to databases may be included in the SSDD or in database design descriptions (DBDDs). Note: Design decisions remain at the discretion of the developer unless formally converted to requirements through contractual processes. The developer is responsible for fulfilling all requirements and demonstrating this fulfillment through qualification testing (see 5.9, 5.11). Design decisions act as developer-internal "requirements," to be implemented, imposed on
  - subcontractors, if applicable, and confirmed by developer-internal testing, but their fulfillment need not be demonstrated to the acquirer.
- System architectural design. The developer shall participate in defining and recording the architectural design of the system (identifying the components of the system, their interfaces, and a concept of execution among them) and the traceability between the system components and system requirements. The result shall include all applicable items in the architectural design and traceability sections of the System/Subsystem Design Description (SSDD) DID (see 6.2). Depending on CDRL provisions, design pertaining to interfaces may be included in the SSDD or in interface design descriptions (IDDs).

(PDF version) 5. Detailed Requirements

MIL-STD-498

descriptions (IDDs).

ents Page 15

5.5 <u>Software requirements analysis</u>. The developer shall define and record the software requirements to be met by each CSCI, the methods to be used to ensure that each requirement has been met, and the traceability between the CSCI requirements and system requirements. The result shall include all applicable items in the Software Requirements Specification (SRS) DID (see 6.2). Depending on CDRL provisions, requirements concerning CSCI interfaces may be included in SRSs or in interface requirements specifications (IRSs).

Note: If a CSCI is developed in multiple builds, its requirements may not be fully defined until

the final build. The developer's planning should identify the subset of each CSCI's requirements to be defined in each build and the subset to be implemented in each build. Software requirements analysis for a given build should be interpreted to mean defining the CSCI requirements so identified for that build.

5.6 <u>Software design</u>. The developer shall perform software design in accordance with the following requirements.

Note: If a CSCI is developed in multiple builds, its design may not be fully defined until the final build. Software design in each build should be interpreted to mean the design necessary to meet the CSCI requirements to be implemented in that build.

5.1 CSCI-wide design decisions. The developer shall define and record CSCI-wide design

decisions (that is, decisions about the CSCI's behavioral design and other decisions affecting the selection and design of the software units comprising the CSCI). The result shall include all

applicable items in the CSCI-wide design section of the Software Design Description (SDD) DID (see 6.2). Depending on CDRL provisions, design pertaining to interfaces may be included in SDDs or in interface design descriptions (IDDs) and design pertaining to databases may be included in SDDs or in database design descriptions (DBDDs).

5.6.2 CSCI architectural design. The developer shall define and record the architectural design of each CSCI (identifying the software units comprising the CSCI, their interfaces, and a concept of execution among them) and the traceability between the software units and the CSCI

traceability sections of the Software Design Description (SDD) DID (see 6.2). Depending on CDRL provisions, design pertaining to interfaces may be included in SDDs or in interface design

Note: Software units may be made up of other software units and may be organized into as many levels as are needed to represent the CSCI architecture. For example, a CSCI may be divided into three software units, each of which is divided into additional software units, and so on.

The result shall include all applicable items in the architectural design and

5.6.3 <u>CSCI detailed design</u>. The developer shall develop and record a description of each software unit. The result shall include all applicable items in the detailed design section of the Software Design Description (SDD) DID (see 6.2). Depending on CDRL provisions, design pertaining to interfaces may be included in SDDs or in interface design descriptions (IDDs) and design of software units that are databases or that access or manipulate databases may be included in SDDs or in database design descriptions (DBDDs).

MIL-STD-498 (PDF version) 5. Detailed Requirements Page 16
5.7 <u>Software implementation and unit testing</u>. The developer shall perform software implementation and unit testing in accordance with the following requirements.

and unit testing in each build should be interpreted to include those units, or parts of units, needed to meet the CSCI requirements to be implemented in that build.

5.7.1 Software implementation. The developer shall develop and record software corresponding to each software unit in the CSCI design. This activity shall include, as applicable, coding computer instructions and data definitions, building databases, populating databases and other data files with data values, and other activities needed to implement the design. For deliverable

Note: The term "software" includes both computer programs and computer databases. The term "implementation" means converting software design into computer programs and computer databases. If a CSCI is developed in multiple builds, software implementation and unit testing of that CSCI will not be completed until the final build. Software implementation

Note: Software units in the design may or may not have a one-to-one relationship with the code and data entities (routines, procedures, databases, data files, etc.) that implement them or with the computer files containing those entities.

software, the developer shall obtain acquirer approval to use any programming language not

specified in the contract.

(SDFs).

5.7.2 <u>Preparing for unit testing</u>. The developer shall establish test cases (in terms of inputs, expected results, and evaluation criteria), test procedures, and test data for testing the software corresponding to each software unit. The test cases shall cover all aspects of the unit's detailed design. The developer shall record this information in the appropriate software development files

5.7.3 Performing unit testing. The developer shall test the software corresponding to each software unit. The testing shall be in accordance with the unit test cases and procedures.
5.7.4 Revision and retesting. The developer shall make all necessary revisions to the software, perform all necessary retesting, and update the software development files (SDFs) and other

software products as needed, based on the results of unit testing.

5.7.5 Analyzing and recording unit test results. The developer shall analyze the results of unit testing and shall record the test and analysis results in apprepriate software development files.

testing and shall record the test and analysis results in appropriate software development files (SDFs).

5.8 Unit integration and testing. The developer shall perform unit integration and testing in

accordance with the following requirements.

Note 1: Unit integration and testing means integrating the software corresponding to two or more software units, testing the resulting software to ensure that it works together as intended, and continuing this process until all software in each CSCI is integrated and tested. The last stage of this testing is developer-internal CSCI testing. Since units may consist of

intended, and continuing this process until all software in each CSCI is integrated and tested. The last stage of this testing is developer-internal CSCI testing. Since units may consist of other units, some unit integration and testing may take place during unit testing. The requirements in this section are not meant to duplicate those activities.

Note 2: If a CSCI is developed in multiple builds, unit integration and testing of that CSCI will not be completed until the final build. Unit integration and testing in each build should be interpreted to mean integrating software developed in the current build with other software developed in that and previous builds, and testing the results.

and CSCI architectural design. The developer shall record this information in the appropriate software development files (SDFs).

5.8.2 Performing unit integration and testing. The developer shall perform unit integration and testing. The testing shall be in accordance with the unit integration test cases and procedures.

5.8.3 Revision and retesting. The developer shall make all necessary revisions to the software, perform all necessary retesting, and update the software development files (SDFs) and other software products as needed, based on the results of unit integration and testing.

terms of inputs, expected results, and evaluation criteria), test procedures, and test data for conducting unit integration and testing. The test cases shall cover all aspects of the CSCI-wide

Preparing for unit integration and testing. The developer shall establish test cases (in

Page 17

software development files (SDFs).

5.9 CSCI qualification testing. The developer shall perform CSCI qualification testing in accordance with the following requirements.

results of unit integration and testing and shall record the test and analysis results in appropriate

Analyzing and recording unit integration and test results. The developer shall analyze the

specifications (SRSs) and in associated interface requirements specifications (IRSs). This testing contrasts with developer-internal CSCI testing, performed as the final stage of unit integration and testing.

Note 2: If a CSCI is developed in multiple builds, its CSCI qualification testing will not be completed until the final build for that CSCI or possibly until later builds involving items with

Note 1: CSCI qualification testing is performed to demonstrate to the acquirer that CSCI requirements have been met. It covers the CSCI requirements in software requirements

completed until the final build for that CSCI, or possibly until later builds involving items with which the CSCI is required to interface. CSCI qualification testing in each build should be interpreted to mean planning and performing tests of the current build of each CSCI to ensure that the CSCI requirements to be implemented in that build have been met.

- 5.9.1 <u>Independence in CSCI qualification testing</u>. The person(s) responsible for qualification testing of a given CSCI shall not be the persons who performed detailed design or implementation of that CSCI. This does not preclude persons who performed detailed design or implementation of the CSCI from contributing to the process, for example, by contributing test cases that rely on knowledge of the CSCI's internal implementation.
- 5.9.2 <u>Testing on the target computer system</u>. CSCI qualification testing shall include testing on
- the target computer system or an alternative system approved by the acquirer.

  5.9.3 Preparing for CSCI qualification testing. The developer shall define and record the test

preparations, test cases, and test procedures to be used for CSCI qualification testing and the traceability between the test cases and the CSCI requirements. The result shall include all applicable items in the Software Test Description (STD) DID (see 6.2). The developer shall prepare the test data needed to carry out the test cases and provide the acquirer advance notice of the time and location of CSCI qualification testing.

the Software Test Report (STR) DID (see 6.2).

5.10

the acquirer, the developer shall dry run the CSCI test cases and procedures to ensure that they are complete and accurate and that the software is ready for witnessed testing. The developer shall record the results of this activity in appropriate software development files (SDFs) and shall update the CSCI test cases and procedures as appropriate.

Page 18

5.9.5 <u>Performing CSCI qualification testing</u>. The developer shall perform CSCI qualification testing of each CSCI. The testing shall be in accordance with the CSCI test cases and procedures.

5.9.4 Dry run of CSCI qualification testing. If CSCI qualification testing is to be witnessed by

- 5.9.6 Revision and retesting. The developer shall make necessary revisions to the software, provide the acquirer advance notice of retesting, conduct all necessary retesting, and update the software development files (SDFs) and other software products as needed, based on the results
- of CSCI qualification testing.

  5.9.7 Analyzing and recording CSCI qualification test results. The developer shall analyze and record the results of CSCI qualification testing. The results shall include all applicable items in
- integration and testing activities in accordance with the following requirements.

  Note 1: CSCI/HWCI integration and testing means integrating CSCIs with interfacing HWCIs and CSCIs, testing the resulting groupings to determine whether they work together as

CSCI/HWCI integration and testing. The developer shall participate in CSCI/HWCI

intended, and continuing this process until all CSCIs and HWCIs in the system are integrated and tested. The last stage of this testing is developer-internal system testing.

Note 2: If a system or CSCI is developed in multiple builds, CSCI/HWCI integration and

testing may not be complete until the final build. CSCI/HWCI integration and testing in each build should be interpreted to mean integrating the current build of each CSCI with the current build of other CSCIs and HWCIs and testing the results to ensure that the system requirements to be implemented in that build have been met.

- 5.10.1 <u>Preparing for CSCI/HWCI integration and testing.</u> The developer shall participate in developing and recording test cases (in terms of inputs, expected results, and evaluation criteria), test procedures, and test data for conducting CSCI/HWCI integration and testing. The test cases shall cover all aspects of the system-wide and system architectural design. The developer shall record software-related information in appropriate software development files (SDFs).
- 5.10.2 <u>Performing CSCI/HWCI integration and testing</u>. The developer shall participate in CSCI/HWCI integration and testing. The testing shall be in accordance with the CSCI/HWCI integration test cases and procedures.
- 5.10.3 <u>Revision and retesting</u>. The developer shall make necessary revisions to the software, participate in all necessary retesting, and update the appropriate software development files (SDFs) and other software products as needed, based on the results of CSCI/HWCI integration and testing.

5.10.4 Analyzing and recording CSCI/HWCI integration and test results. The developer shall participate in analyzing the results of CSCI/HWCI integration and testing. Software-related analysis and test results shall be recorded in appropriate software development files (SDFs).
 5.11 System qualification testing. The developer shall participate in system qualification testing in accordance with the following requirements.

Note 1: System qualification testing is performed to demonstrate to the acquirer that system requirements have been met. It covers the system requirements in the system/subsystem specifications (SSSs) and in associated interface requirements specifications (IRSs). This testing contrasts with developer-internal system testing, performed as the final stage of

Note 2: If a system is developed in multiple builds, qualification testing of the completed system will not occur until the final build. System qualification testing in each build should be interpreted to mean planning and performing tests of the current build of the system to ensure

Detailed Requirements

Page 19

MIL-STD-498

implementation.

(PDF version)

CSCI/HWCI integration and testing.

that the system requirements to be implemented in that build have been met.

5.11.1 <u>Independence in system qualification testing</u>. The person(s) responsible for fulfilling the requirements in this section shall not be the persons who performed detailed design or implementation of software in the system. This does not preclude persons who performed detailed design or implementation of software in the system from contributing to the process, for

example, by contributing test cases that rely on knowledge of the system's internal

5.11.2 <u>Testing on the target computer system</u>. The developer's system qualification testing shall include testing on the target computer system or an alternative system approved by the acquirer.

5.11.3 <u>Preparing for system qualification testing</u>. The developer shall participate in developing and recording the test preparations, test cases, and test procedures to be used for system qualification testing and the traceability between the test cases and the system requirements. For

software systems, the results shall include all applicable items in the Software Test Description (STD) DID (see 6.2). The developer shall participate in preparing the test data needed to carry out the test cases and in providing the acquirer advance notice of the time and location of system qualification testing.

5.11.4 Dry run of system qualification testing. If system qualification testing is to be witnessed

by the acquirer, the developer shall participate in dry running the system test cases and procedures to ensure that they are complete and accurate and that the system is ready for

- witnessed testing. The developer shall record the software-related results of this activity in appropriate software development files (SDFs) and shall participate in updating the system test cases and procedures as appropriate.

  5.11.5 Performing system qualification testing. The developer shall participate in system
- 5.11.5 <u>Performing system qualification testing</u>. The developer shall participate in system qualification testing. This participation shall be in accordance with the system test cases and procedures.
- 5.11.6 Revision and retesting. The developer shall make necessary revisions to the software, provide the acquirer advance notice of retesting, participate in all necessary retesting, and update the software development files (SDFs) and other software products as needed, based on the results of system qualification testing.

MIL-STD-498 5. Detailed Requirements (PDF version)

5.12

DID (see 6.2).

with the following requirements.

Page 20 5.11.7 Analyzing and recording system qualification test results. The developer shall participate

Note: If software is developed in multiple builds, the developer's planning should identify what software, if any, is to be fielded to users in each build and the extent of fielding (for example, full fielding or fielding to selected evaluators only). Preparing for software use in each build should be interpreted to include those activities necessary to carry out the fielding plans for that build. 5.12.1 Preparing the executable software. The developer shall prepare the executable software

for each user site, including any batch files, command files, data files, or other software files needed to install and operate the software on its target computer(s). The result shall include all applicable items in the executable software section of the Software Product Specification (SPS)

in analyzing and recording the results of system qualification testing. For software systems, the

Preparing for software use. The developer shall prepare for software use in accordance

result shall include all applicable items in the Software Test Report (STR) DID (see 6.2).

Note: To order only the executable software (delaying delivery of source files and associated support information to a later build), the acquirer can use the SPS DID, tailoring out all but the executable software section of that DID.

5.12.2 Preparing version descriptions for user sites. The developer shall identify and record the exact version of software prepared for each user site. The information shall include all applicable items in the Software Version Description (SVD) DID (see 6.2).

the following requirements. Note: Few, if any, systems will need all of the manuals in this section. The intent is for the acquirer, with input from the developer, to determine which manuals are appropriate for a

5.12.3 Preparing user manuals. The developer shall prepare user manuals in accordance with

given system and to require the development of only those manuals. All DIDs permit substitution of commercial or other manuals that contain the required information. The manuals in this section are normally developed in parallel with software development, ready for use in CSCI testing.

Software user manuals. The developer shall identify and record information needed by hands-on users of the software (persons who will both operate the software and make use of its results). The information shall include all applicable items in the Software User Manual (SUM) DID (see 6.2).

Software input/output manuals. The developer shall identify and record information needed by persons who will submit inputs to, and receive outputs from, the software, relying on others to operate the software in a computer center or other centralized or networked software installation. The information shall include all applicable items in the Software Input/Output Manual (SIOM) DID (see 6.2).

- 5.12.3.3 <u>Software center operator manuals</u>. The developer shall identify and record information needed by persons who will operate the software in a computer center or other centralized or networked software installation, so that it can be used by others. The information shall include all applicable items in the Software Center Operator Manual (SCOM) DID (see 6.2).
- 5.12.3.4 <u>Computer operation manuals</u>. The developer shall identify and record information needed to operate the computers on which the software will run. The information shall include all applicable items in the Computer Operation Manual (COM) DID (see 6.2).
- 5.12.4 <u>Installation at user sites</u>. The developer shall:
  - a. Install and check out the executable software at the user sites specified in the contract.
  - b. Provide training to users as specified in the contract.
  - c. Provide other assistance to user sites as specified in the contract.
- 5.13 <u>Preparing for software transition</u>. The developer shall prepare for software transition in accordance with the following requirements.

Note: If software is developed in multiple builds, the developer's planning should identify what software, if any, is to be transitioned to the support agency in each build. Preparing for software transition in each build should be interpreted to include those activities necessary to carry out the transition plans for that build.

5.13.1 Preparing the executable software. The developer shall prepare the executable software

software files needed to install and operate the software on its target computer(s). The result shall include all applicable items in the executable software section of the Software Product Specification (SPS) DID (see 6.2).

5.13.2 Preparing source files. The developer shall prepare the source files to be transitioned to the support site, including any batch files, command files, data files, or other files needed to

to be transitioned to the support site, including any batch files, command files, data files, or other

- regenerate the executable software. The result shall include all applicable items in the source file section of the Software Product Specification (SPS) DID (see 6.2).

  5.13.3 Preparing version descriptions for the support site. The developer shall identify and record
- 5.13.3 <u>Preparing version descriptions for the support site</u>. The developer shall identify and record the exact version of software prepared for the support site. The information shall include all applicable items in the Software Version Description (SVD) DID (see 6.2).
- 5.13.4 Preparing the "as built" CSCI design and related information. The developer shall update the design description of each CSCI to match the "as built" software and shall define and record: the methods to be used to verify copies of the software, the measured computer hardware resource utilization for the CSCI, other information needed to support the software, and traceability between the CSCI's source files and software units and between the computer hardware resource utilization measurements and the CSCI requirements concerning them. The result shall include all applicable items in the qualification, software support, and traceability sections of the Software Product Specification (SPS) DID (see 6.2).

Page 22

Note: In hardware development, the final product is an approved design from which hardware items can be manufactured. This design is presented in the product specification. In software development, by contrast, the final product is the software, not its design, and "manufacturing" consists of electronically duplicating the software, not recreating it from the design. The "as built" design is included in the software product specification not as the product but as information that may help the support agency understand the software in order to modify, enhance, and otherwise support it.

- 5.13.5 <u>Updating the system design description</u>. The developer shall participate in updating the system design description to match the "as built" system. The result shall include all applicable items in the System/Subsystem Design Description (SSDD) DID (see 6.2).
- 5.13.6 <u>Preparing support manuals</u>. The developer shall prepare support manuals in accordance with the following requirements.

Note: Not all systems will need the manuals in this section. The intent is for the acquirer, with input from the developer, to determine which manuals are appropriate for a given system and to require the development of only those manuals. All DIDs permit substitution of commercial or other manuals that contain the required information. The manuals in this section supplement the system/subsystem design description (SSDD) and the software product specifications (SPSs), which serve as the primary sources of information for software support. The user manuals cited in 5.12.3 are also useful to support personnel.

Computer programming manuals. The developer shall identify and record information

The information shall include all applicable items in the Computer Programming Manual (CPM) DID (see 6.2).

5.13.6.2 Firmware support manuals. The developer shall identify and record information needed to program and reprogram any firmware devices in which the software will be installed.

The information shall include all applicable items in the Firmware Support Manual (FSM) DID (see

needed to program the computers on which the software was developed or on which it will run.

5.13.7 Transition to the designated support site. The developer shall:

6.2).

- a. Install and check out the deliverable software in the support environment designated in the contract.
- b. Demonstrate to the acquirer that the deliverable software can be regenerated (compiled/linked/loaded into an executable product) and maintained using commercially available, acquirer-owned, or contractually deliverable software and hardware designated in the contract or approved by the acquirer.
- c. Provide training to the support agency as specified in the contract.
- d. Provide other assistance to the support agency as specified in the contract.

management in accordance with the following requirements.

Note: If a system or CSCI is developed in multiple builds, the software products of each build may be refinements of, or additions to, software products of previous builds. Software configuration management in each build should be understood to take place in the context of

Software configuration management. The developer shall perform software configuration

may be refinements of, or additions to, software products of previous builds. Software configuration management in each build should be understood to take place in the context of the software products and controls in place at the start of the build.

- 5.14.1 <u>Configuration identification</u>. The developer shall participate in selecting CSCIs, as performed under system architectural design in 5.4.2, shall identify the entities to be placed under configuration control, and shall assign a project-unique identifier to each CSCI and each additional entity to be placed under configuration control. These entities shall include the software products to be developed or used under the contract and the elements of the software development environment. The identification scheme shall be at the level at which entities will actually be controlled, for example, computer files, electronic media, documents, software units, configuration
- items. The identification scheme shall include the version/revision/release status of each entity. 5.14.2 <u>Configuration control</u>. The developer shall establish and implement procedures designating the levels of control each identified entity must pass through (for example, author control, project-level control, acquirer control); the persons or groups with authority to authorize changes and to make changes at each level (for example, the programmer/analyst, the software lead, the project manager, the acquirer); and the steps to be followed to request authorization for changes, process change requests, track changes, distribute changes, and maintain past versions. Changes that affect an entity already under acquirer control shall be proposed to the acquirer in accordance with contractually established forms and procedures, if any.

control." If "project-level" is not a level of control selected for the project, the software development plan should state how these requirements map to the selected levels.

5.14.3 Configuration status accounting. The developer shall prepare and maintain records of the

configuration status of all entities that have been placed under project-level or higher configuration control. These records shall be maintained for the life of the contract. They shall include, as

Note: A number of requirements in this standard refer to "project-level or higher configuration

- applicable, the current version/revision/release of each entity, a record of changes to the entity since being placed under project-level or higher configuration control, and the status of problem/change reports affecting the entity.
- 5.14.4 <u>Configuration audits</u>. The developer shall support acquirer-conducted configuration audits as specified in the contract.

Note: These configuration audits may be called Functional Configuration Audits and Physical Configuration Audits.

5.14.5 <u>Packaging, storage, handling, and delivery</u>. The developer shall establish and implement procedures for the packaging, storage, handling, and delivery of deliverable software products. The developer shall maintain master copies of delivered software products for the duration of the contract.

information designated for development in later builds.

be handled as described in 5.17 (Corrective action).

be handled as described in 5.17 (Corrective action).

accordance with the following requirements.

5.15.1 <u>In-process and final software product evaluations</u>. The developer shall perform in-process evaluations of the software products generated in carrying out the requirements of this standard. In addition, the developer shall perform a final evaluation of each deliverable software product before its delivery. The software products to be evaluated, criteria to be used, and definitions for those criteria are given in Appendix D.

5.15.2 <u>Software product evaluation records</u>. The developer shall prepare and maintain records of each software product evaluation. These records shall be maintained for the life of the contract. Problems in software products under project-level or higher configuration control shall

Software product evaluation. The developer shall perform software product evaluation in

Note: If a system or CSCI is developed in multiple builds, the software products of each build should be evaluated in the context of the objectives established for that build. A software product that meets those objectives can be considered satisfactory even though it is missing

Page 24

- 5.15.3 <u>Independence in software product evaluation</u>. The persons responsible for evaluating a software product shall not be the persons who developed the product. This does not preclude the persons who developed the software product from taking part in the evaluation (for example, as participants in a walk-through of the product).
- 5.16 <u>Software quality assurance</u>. The developer shall perform software quality assurance in accordance with the following requirements.

Note: If a system or CSCI is developed in multiple builds, the activities and software products of each build should be evaluated in the context of the objectives established for that build. An activity or software product that meets those objectives can be considered satisfactory

even though it is missing aspects designated for later builds. Planning for software quality assurance is included in software development planning (see 5.1.1).

5.16.1 Software quality assurance evaluations. The developer shall conduct on-going evaluations

of software development activities and the resulting software products to:

- a. Assure that each activity required by the contract or described in the software development plan is being performed in accordance with the contract and with the software development plan.
- b. Assure that each software product required by this standard or by other contract provisions exists and has undergone software product evaluations, testing, and corrective
- action as required by this standard and by other contract provisions.

  5.16.2 <u>Software quality assurance records</u>. The developer shall prepare and maintain records of each software quality assurance activity. These records shall be maintained for the life of the contract. Problems in software products under project-level or higher configuration control and

problems in activities required by the contract or described in the software development plan shall

development plan. The system shall meet the following requirements:

and verify corrective actions.

following requirements.

5.17

system.

5.18

requirements.

5.16.3 <u>Independence in software quality assurance</u>. The persons responsible for conducting software quality assurance evaluations shall not be the persons who developed the software

Corrective action. The developer shall perform corrective action in accordance with the

5.17.1 <u>Problem/change reports</u>. The developer shall prepare a problem/change report to describe each problem detected in software products under project-level or higher configuration control and each problem in activities required by the contract or described in the software development plan. The problem/change report shall describe the problem, the corrective action needed, and the actions taken to date. These reports shall serve as input to the corrective action

5.17.2 <u>Corrective action system</u>. The developer shall implement a corrective action system for handling each problem detected in software products under project-level or higher configuration control and each problem in activities required by the contract or described in the software

Page 25

a. Inputs to the system shall consist of problem/change reports.
b. The system shall be closed-loop, ensuring that all detected problems are promptly reported and entered into the system, action is initiated on them, resolution is achieved, status is tracked, and records of the problems are maintained for the life of the contract.
c. Each problem shall be classified by category and priority, using the categories and priorities in Appendix C or approved alternatives.

e. Corrective actions shall be evaluated to determine whether problems have been resolved, adverse trends have been reversed, and changes have been correctly implemented

Joint technical and management reviews. The developer shall plan and take part in joint

d. Analysis shall be performed to detect trends in the problems reported.

without introducing additional problems.

Note: If a system or CSCI is developed in multiple builds, the types of joint reviews held and the criteria applied will depend on the objectives of each build. Software products that meet those objectives can be considered satisfactory even though they are missing information designated for development in later builds.

(acquirer/developer) technical and management reviews in accordance with the following

especially for the review. The reviews shall have the following objectives:

b. Review project status; surface near- and long-term risks regarding technical, cost, and schedule issues. c. Arrive at agreed-upon mitigation strategies for identified risks, within the authority of those d. Identify risks and issues to be raised at joint management reviews.

at locations and dates proposed by the developer and approved by the acquirer. These reviews shall be attended by persons with technical knowledge of the software products to be reviewed. The reviews shall focus on in-process and final software products, rather than materials generated

a. Review evolving software products, using as criteria the software product evaluation criteria in Appendix D; review and demonstrate proposed technical solutions; provide insight and obtain feedback on the technical effort; surface and resolve technical issues.

5.18.2 Joint management reviews. The developer shall plan and take part in joint management reviews at locations and dates proposed by the developer and approved by the acquirer. These

reviews shall be attended by persons with authority to make cost and schedule decisions and shall have the following objectives. Examples of such reviews are identified in Appendix E.

a. Keep management informed about project status, directions being taken, technical

Ensure on-going communication between acquirer and developer technical personnel.

- agreements reached, and overall status of evolving software products.
- b. Resolve issues that could not be resolved at joint technical reviews.
- c. Arrive at agreed-upon mitigation strategies for near- and long-term risks that could not be resolved at joint technical reviews.
- d. Identify and resolve management-level issues and risks not raised at joint technical reviews.
- e. Obtain commitments and acquirer approvals needed for timely accomplishment of the project.
- 5.19 Other activities. The developer shall perform the following activities.
- 5.19.1 Risk management. The developer shall perform risk management throughout the software development process. The developer shall identify, analyze, and prioritize the areas of the software development project that involve potential technical, cost, or schedule risks; develop strategies for managing those risks; record the risks and strategies in the software development plan; and implement the strategies in accordance with the plan.

nts Page 27

5.19.2 <u>Software management indicators</u>. The developer shall use software management indicators to aid in managing the software development process and communicating its status to the acquirer. The developer shall identify and define a set of software management indicators, including the data to be collected, the methods to be used to interpret and apply the data, and the planned reporting mechanism. The developer shall record this information in the software development plan and shall collect, interpret, apply, and report on those indicators as described in the plan. Candidate indicators are given in Appendix F.

- 5.19.3 <u>Security and privacy</u>. The developer shall meet the security and privacy requirements specified in the contract. These requirements may affect the software development effort, the resulting software products, or both.
- 5.19.4 <u>Subcontractor management</u>. If subcontractors are used, the developer shall include in subcontracts all contractual requirements necessary to ensure that software products are developed in accordance with prime contract requirements.
- 5.19.5 <u>Interface with software IV&V agents</u>. The developer shall interface with the software Independent Verification and Validation (IV&V) agent(s) as specified in the contract.
- 5.19.6 <u>Coordination with associate developers</u>. The developer shall coordinate with associate developers, working groups, and interface groups as specified in the contract.
- 5.19.7 <u>Improvement of project processes</u>. The developer shall periodically assess the processes used on the project to determine their suitability and effectiveness. Based on these assessments, the developer shall identify any necessary and beneficial improvements to the process, shall identify these improvements to the acquirer in the form of proposed updates to the software development plan and, if approved, shall implement the improvements on the project.

but is not mandatory.)

6.1 <u>Intended use.</u> This standard contains requirements for the development and documentation of software. Its application is described in 1.2.

6. Notes

6. NOTES

(This section contains information of a general or explanatory nature that may be helpful,

Page 28

MIL-STD-498

5.1.1

512 513

(PDF version)

Reference Para

6.2 <u>Data requirements</u>. The following Data Item Descriptions (DIDs) must be listed, as applicable, on the Contract Data Requirements List (DD Form 1423) when this standard is applied on a contract, in order to obtain the data, except where DOD FAR Supplement 227.405-70 exempts the requirement for a DD Form 1423.

DID Title

Software Development Plan (SDP)

Software Test Plan (STP)

DID Number

DI-IPSC-81427

DI-IPSC-81438

5.1.2, 5.1.3	DI-1P3C-01430	Software rest Plan (STP)
5.1.4	DI-IPSC-81428	Software Installation Plan (SIP)
5.1.5	DI-IPSC-81429	Software Transition Plan (STrP)
5.3.2	DI-IPSC-81430	Operational Concept Description (OCD)
5.3.3	DI-IPSC-81431	System/Subsystem Specification (SSS)
5.3.3, 5.5	DI-IPSC-81434	Interface Requirements Specification (IRS)
5.4.1, 5.4.2, 5.13.5	DI-IPSC-81432	System/Subsystem Design Description (SSDD)
5.4.1, 5.4.2, 5.6.1, 5.6.2, 5.6.3	DI-IPSC-81436	Interface Design Description (IDD)
5.5	DI-IPSC-81433	Software Requirements Specification (SRS)
5.6.1, 5.6.2, 5.6.3	DI-IPSC-81435	Software Design Description (SDD)
5.4.1, 5.6.1, 5.6.3	DI-IPSC-81437	Database Design Description (DBDD)
5.9.3, 5.11.3	DI-IPSC-81439	Software Test Description (STD)
5.9.7, 5.11.7	DI-IPSC-81440	Software Test Report (STR)
5.12.1, 5.13.1, 5.13.2, 5.13.4	DI-IPSC-81441	Software Product Specification (SPS)
5.12.2, 5.13.3	DI-IPSC-81442	Software Version Description (SVD)
5.12.3.1	DI-IPSC-81443	Software User Manual (SUM)
5.12.3.2	DI-IPSC-81445	Software Input/Output Manual (SIOM)
5.12.3.3	DI-IPSC-81444	Software Center Operator Manual (SCOM)
5.12.3.4	DI-IPSC-81446	Computer Operation Manual (COM)
5.13.6.1	DI-IPSC-81447	Computer Programming Manual (CPM)
5.13.6.2	DI-IPSC-81448	Firmware Support Manual (FSM)

The above DIDs were those cleared as of the date of this standard. The current issue of DOD 5010.12, Acquisition Management Systems and Data Requirements Control List (AMSDL), must be researched to ensure that only current, cleared DIDs are cited on the Form 1423.

6.3 Relationship between standard and CDRL. If the CDRL calls for a DID different from the one named in corresponding paragraph(s) of this standard, all references to the DID in the standard should be interpreted to mean the one in the CDRL.

- 6.4 <u>Delivery of tool contents</u>. Depending on contract provisions, the developer may be permitted to satisfy CDRL requirements by delivering: 1) a repository or database containing the information specified in the cited DID; 2) a means of accessing that repository or database, such as a CASE tool, if not already available to the recipients designated on the CDRL; and 3) a hard-copy or electronically stored table of contents, specifying how and where to access the information required in each paragraph of the DID.
- 6.5 <u>Tailoring guidance</u>. This standard and its Data Item Descriptions (DIDs) are applied at the discretion of the acquirer. In each application, the standard and DIDs should be tailored to the specific requirements of a particular program, program phase, or contractual structure. Care should be taken to eliminate tasks that add unnecessary costs and data that do not add value to the process or the product. Tailoring for the standard takes the form of deletion of activities, alteration of activities to more explicitly reflect the application to a particular effort, or addition of activities to satisfy program requirements. This tailoring is specified in the Statement of Work. Tailoring for the DIDs consists of deleting requirements for unneeded information and making other changes, such as combining two documents under one cover, that do not increase the
- 6.6 <u>Cost/schedule reporting</u>. Developer cost/schedule reports should be prepared at the CSCI level. The cost reports should indicate budgeted versus actual expenditures and should conform to the Work Breakdown Structure (WBS) applicable to the development effort. These reports should also indicate to the acquirer planned, actual, and predicted progress.

required workload. DID tailoring for deliverables is specified in Block 16 of the CDRL.

- Related standardization documents. Figure 2 identifies a set of standardization documents related to software development. These and other standardization documents may be imposed or quoted in the Statement of Work to supplement the requirements in MIL-STD-498. MIL-STD-498 does not invoke these documents. The acquirer should use caution to ensure that supplemental standards are appropriate to the project and that any conflicts among these standards or with MIL-STD-498 are identified and resolved.
- 6.8 <u>Subject term (key word) listing</u>. The following list of key words may be used to catalog or characterize key topics in this standard.

Computer software configuration item
Database
Joint technical/management reviews
Operational concept
Reusable software
Risk management
Security/privacy
Software
Software configuration management

Software development

Builds/incremental development

Software documentation
Software implementation
Software management indicators
Software product evaluation
Software quality assurance
Software requirements analysis
Software safety
Software support
Software testing
Software unit
Tailoring

Computer security (4.2.4.2)

Configuration management

Continuous acquisition and

life-cycle support (CALS)

Joint technical and

App. E)

(5.7.1)

management reviews (5.18,

Programming languages

(5.14)

DOD-5200.28 STD, DoD Trusted Computer System Evaluation Criteria

ANSI/IEEE Std 1042, Guide to Software Configuration Management

MIL-STD-1840, Automated Interchange of Technical Information

MIL-HDBK-59, Continuous Acquisition and Life-Cycle Support Program

MIL-D-28000, Digital Representation for Communication of Product Data: IGES Application Subset and IGES Application Protocols MIL-M-28001, Markup Requirements and Generic Style Specification for

MIL-R-28002, Requirements for Raster Graphics Representation in Binary

MIL-D-28003, Digital Representation for Communication of Illustration Data:

MIL-STD-1521, Technical Reviews and Audits for Systems, Equipments,

formerly ANSI/MIL-STD-1815, Ada Programming Language)

and Computer Software (audit portion superseded by MIL-STD-973)

ANSI/IEEE Std 1028, Standard for Software Reviews and Audits

FIPS-PUB-119, Ada (Also issued as ANSI/ISO/IEC 8652;

MIL-STD-1556, Government-Industry Data Exchange Program

ANSI/IEEE Std 828, Standard for Software Configuration

MIL-HDBK-61 Guidelines for Configuration Management

Electronic Printed Output and Exchange of Text

Management Plans

Implementation Guide

**CGM** Application Profile

MIL-STD-499, Engineering Management

Format

MIL-STD-973, Configuration Management

MIL-HDBK-800, Documentation Streamlining

Software design (5.4, 5.6)	ANSI/IEEE Std 1016, Recommended Practice for Software Design Descriptions IEEE Std 1016.1, Guide for Software Design Descriptions IEEE/ANSI Std 990, Recommended Practice for Ada as a Program Design Language						
Software development environment (5.2)	IEEE Std 1209, Recommended Practice for the Evaluation and Selection of CASE Tools DOD-STD-1467 (AR), Software Support Environment MIL-HDBK-782 (AR), Software Support Environment Acquisition						
Software development planning (5.1.1)	ANSI/IEEE Std 1058.1, Standard for Software Project Management Plans						
Software development process (4.1, App. G)	ISO/IEC 12207 (when issued), Software Life-Cycle Processes ANSI/IEEE Std 1074, Standard for Developing Software Life Cycle Processes MIL-STD-1803 (USAF), Software Development Integrity Program Guidebook on MIL-STD-498 (when issued) MIL-HDBK-498 (when issued)						
Note: MIL-STD-498 does not invoke any of these documents.  FIGURE 2. Related standardization documents.							

Related Standardization Documents

(Determine latest version before use)

ISO/IEC 9126, Quality Characteristics and Guidelines for Their Use ANSI/IEEE Std 982.2, Guide: Use of Standard Measures to Produce

Topic and

MIL-STD-498 Paragraph

Software management

indicators

(5.19.2, App. F)	Reliable Software  IEEE Std 1045, Standard for Software Productivity Metrics  IEEE Std 1061, Standard for Software Quality Metrics Methodology						
Software problem categories/priorities (Appendix C)	IEEE Std 1044, Standard Classification for Software Anomalies						
Software product evaluation (5.15)	ANSI/IEEE Std 1012, Standard for Software Verification and Validation Plans IEEE Std 1059, Guide for Verification and Validation Plans						
Software quality assurance (5.16)	ISO 9001, Quality System - Model for Quality Assurance in Design/Development, Production, Installation, and Servicing ISO 9000-3, Guidelines for the Application of ISO 9001 to the Development, Supply, and Maintenance of Software ANSI/IEEE Std 730, Standard for Software Quality Assurance Plans IEEE Std 1298/A3563.1, Software Quality Management System DOD-STD-2168, Defense System Software Quality Program MIL-HDBK-286, A Guide for DOD-STD-2168						
Software requirements (5.3.3, 5.5)	ANSI/IEEE Std 830, Recommended Practice for Software Requirements Specifications MIL-STD-490, Specification Practices						
Software safety (4.2.4.1)	MIL-STD-882, System Safety Program Requirements MIL-HDBK-272, Safety Design and Evaluation Criteria for Nuclear Weapons Systems IEEE Std 1228, Standard for Software Safety Plans						
Software support (all paragraphs)	IEEE Std 1219, Standard for Software Maintenance MIL-HDBK-347, Mission-Critical Computer Resources Software Support						
Software testing (5.1.2, 5.1.3, 5.7 - 5.11)	ANSI/IEEE Std 829, Standard for Software Test Documentation ANSI/IEEE Std 1008, Standard for Software Unit Testing ANSI/IEEE Std 1012, Standard for Software Verification and Validation Plans IEEE Std 1059, Guide for Verification and Validation Plans						
Software user documentation (5.12.3)	ANSI/IEEE Std 1063, Standard for Software User Documentation						
Systems engineering (5.1.3, 5.3, 5.4, 5.10, 5.11)	MIL-STD-499, Engineering Management MIL-HDBK-805, Microcomputer Software and Hardware Guidelines						
Tailoring (1.2.3, 6.5, App. G, H	DOD-HDBK-248, Guide for Application and Tailoring of Requirements for Defense Materiel Acquisitions MIL-HDBK-498 (when issued)						
Training (5.12.4, 5.13.7)	MIL-STD-1379, Military Training Programs						
Work breakdown structure (6.6)	MIL-STD-881, Work Breakdown Structures for Defense Materiel Items						
Note: MIL-STD-498 does not invoke any of these documents.  FIGURE 2. Related standardization documents - continued.							

## APPENDIX A

### LIST OF ACRONYMS

- A.1 <u>Scope</u>. This appendix provides a list of acronyms used in this standard, with their associated meanings. This appendix is not a mandatory part of the standard. The information provided is intended for guidance only.
- A.2 <u>Applicable documents</u>. This section is not applicable to this appendix.

Computer-Aided Software Engineering

# A.3 <u>Acronyms</u>.

CASE

CDRL	Contract Data Requirements List
COM	Computer Operation Manual
CPM	Computer Programming Manual
CSCI	Computer Software Configuration Item
DBDD	Database Design Description
DID	Data Item Description
DoD	Department of Defense
FSM	Firmware Support Manual
HWCI	Hardware Configuration Item
IDD	Interface Design Description
IRS	Interface Requirements Specification
IV&V	Independent Verification and Validation
OCD	Operational Concept Description
SCOM	Software Center Operator Manual
SDD	Software Design Description
SDF	Software Development File
SDL	Software Development Library
SDP	Software Development Plan
SIOM	Software Input/Output Manual
SIP	Software Installation Plan
SOW	Statement of Work
SPS	Software Product Specification
SRS	Software Requirements Specification
SSDD	System/Subsystem Design Description
SSS	System/Subsystem Specification
STD	Software Test Description
STP	Software Test Plan
STR	Software Test Report
STrP	Software Transition Plan
SUM	Software User Manual
SVD	Software Version Description
SW	Software
WBS	Work Breakdown Structure

MIL-STD-498 (PDF version) Appendix B Page 33 APPENDIX B INTERPRETING MIL-STD-498 FOR INCORPORATION OF REUSABLE SOFTWARE PRODUCTS B.1 Scope. This appendix interprets MIL-STD-498 when applied to the incorporation of reusable software products. This appendix is a mandatory part of this standard, subject to tailoring by the acquirer. B.2 Applicable documents. This section is not applicable to this appendix.

B.3 Evaluating reusable software products. The developer shall specify in the software

development plan the criteria to be used for evaluating reusable software products for use in

fulfilling the requirements of the contract. General criteria shall be the software product's ability

to meet specified requirements and to be cost-effective over the life of the system.

mandatory examples of specific criteria include, but are not limited to:

Ability to provide required capabilities and meet required constraints

b. Ability to provide required safety, security, and privacy c. Reliability/maturity, as evidenced by established track record

d. Testability e. Interoperability with other system and system-external elements

f. Fielding issues, including:

1) Restrictions on copying/distributing the software or documentation 2) License or other fees applicable to each copy

g. Maintainability, including:

1) Likelihood the software product will need to be changed 2) Feasibility of accomplishing that change

3) Availability and quality of documentation and source files

4) Likelihood that the current version will continue to be supported by the supplier

5) Impact on the system if the current version is not supported

6) The acquirer's data rights to the software product

7) Warranties available

h. Short- and long-term cost impacts of using the software product

Technical, cost, and schedule risks and tradeoffs in using the software product

activity for reusable software of that type.

B.4 Interpreting MIL-STD-498 activities for reusable software products. The following rules

apply in interpreting this standard: a. Any requirement that calls for development of a software product may be met by a reusable software product that fulfills the requirement and meets the criteria established

in the software development plan. The reusable software product may be used as-is or modified and may be used to satisfy part or all of the requirement. For example, a

requirement may be met by using an existing plan, specification, or design. b. When the reusable software product to be incorporated is the software itself, some of the requirements in this standard require special interpretation. Figure 3 provides this

interpretation. Key issues are whether the software will be modified, whether unmodified software constitutes an entire CSCI or only one or more software units, and whether unmodified software has a positive performance record (no firm criteria exist for making this determination). The figure is presented in a conditional manner: If an activity in the

left column is required for a given type of software, the figure tells how to interpret the

	Interpret	the activity as follows	for each type of exis	sting, reusable sof	itware:			
If this MIL-STD-498 activity is	For CSCIs to be	e used unmodified	For software un	For software units being				
required:	Positive performance record	No or poor performance record	Positive performance record	No or poor performance record	modified for/ during project			
5.1 Project planning and oversight		Include the activiti	es in this figure in p	roject plans				
5.2 Establishing software devel environment		/ a software test environe development files as			Apply full requirements			
5.3 System	Consider software's	s capabilities in definin	g the operational co	ncept & system re	equirements			
requirements analysis	Use test/ performance records to confirm ability to meet needs	Test to confirm ability to meet needs	Use test/ performance records to confirm ability to meet needs	Test to confirm ability to meet needs	Use tests or records to determine potential to meet needs			
5.4.1 System- wide design	Consider the software's capabilities and characteristics in designing system behavior and in making other system-wide design decisions							
5.4.2 System architectural design	Include the CSCI in the system architecture; allocate system requirements to it  Consider the unit's capabilities and characteristics in designating CSCIs and allocating system requirements to them							
5.5 Software requirements analysis	Specify the project- requirements the C verify via records o CSCI can meet the	SCI must meet; retest that the	Consider the unit's capabilities and characteristics in specifying the requirements for the CSCI of which it is a part					
5.6.1 CSCI-wide design	No requirement: the CSCI-wide design decisions have already been made (recording the "as built" design is under 5.13)  Consider the unit's capabilities and characteristics is designing CSCI behavior and making other CSCI-wide design decisions							
5.6.2 CSCI architectural design	No requirement: the CSCI's architecture is already defined (recording the "as built" design is under 5.13)  Include the unit in the CSCI architecture and allow CSCI requirements to it							
5.6.3 CSCI detailed design	No requirement: the design is already do "as built" design is	efined (recording the	No requirement: t already designed ( "as built" design is	recording the	Modify the unit's design as needed			
5.7.1 Software implementation	No requirement: the CSCI's units is alre		No requirement: t the unit is already		Modify the software for the unit			
5.7.2-5.7.5 Unit testing	No requirement: the CSCI's units are already tested	Perform selectively if in question and units are accessible						

FIGURE 3. Interpreting MIL-STD-498 for incorporation of reusable software.

	Interpret	the activity as follows	for each type of exis	sting, reusable so	ftware:			
If this MIL-STD-498 activity is		e used unmodified	For software un	For software units being				
required:	Positive performance record	No or poor performance record	Positive performance record	No or poor performance record	modified for/ during project			
5.8 Unit integration and testing	No requirement: the CSCI's units are already integrated  Perform selectively if in question and units are accessible  Perform except where integra- tion is already tested/proven  Perform this testin where integra- tion is already tested/proven							
5.9 CSCI qualification testing	No requirement: CSCI is already tested & proven	Perform this testing	Include the ur	nit in CSCI qualific	cation testing			
5.10 CSCI/HWCI integration and testing	Perform, except where integration is already tested/proven  Include the CSCI Include the unit in CSCI/HWCI integration and testing CSCI/HWCI integration and testing							
5.11 System qualification testing	Include the CSCI in Include the unit in system qualification testing system qualification testing							
5.12 Preparing for software use	Include the software for the CSCI or unit in the executable software; include in version descriptions; handle any license issues; cover use of the CSCI or unit, as appropriate, via existing, new, or revised user/operator manuals; install the CSCI or unit as part of the overall system; include its use, as appropriate, in the training offered							
5.13 Preparing for software transition	Include the software for the CSCI or unit in the executable software; prepare source files for the CSCI or unit, if available; include in version descriptions; handle any license issues; prepare or provide "as built" design descriptions for software whose design is known; install the CSCI or unit at the support site; demonstrate regenerability if source is available; include in the training offered							
5.14 Software configuration management	Apply to all softwar	re products prepared, I	modified, or used in	incorporating this	software			
5.15 Software product evaluation	products used uncl	re products prepared changed, apply unless are that such an evalua	a positive performan	ce record or evide				
5.16 Software quality assurance	Apply to all activitie incorporating this s	es performed and all so oftware	oftware products pre	pared, modified, o	or used in			
5.17 Corrective action	Apply to all activitie this software	es performed and all so	oftware products pre	pared or modified	I in incorporating			
5.18 Joint reviews	Cover the software	products prepared or	modified in incorpor	ating this software	е			
5.19 Other activities		Apply the full	requirements of this	section				

FIGURE 3. Interpreting MIL-STD-498 for incorporation of reusable software - continued.

## APPENDIX C

# CATEGORY AND PRIORITY CLASSIFICATIONS FOR PROBLEM REPORTING

- C.1 <u>Scope</u>. This appendix contains requirements for a category and priority classification scheme to be applied to each problem submitted to the corrective action system. This appendix is a mandatory part of the standard, subject to the following conditions: 1) these requirements may be tailored by the acquirer, and 2) the developer may use alternate category and priority schemes if approved by the acquirer.
- C.2 <u>Applicable documents</u>. This section is not applicable to this appendix.
- C.3 <u>Classification by category</u>. The developer shall:
  - a. Assign each problem in software products to one or more of the categories in Figure 4.
  - b. Assign each problem in activities to one or more of the categories in Figure 1 (shown at the start of Section 5).
- C.4 <u>Classification by priority</u>. The developer shall assign each problem in software products or activities to one of the priorities in Figure 5.

MIL-STD-498 (PDF version)	Appendix C	Page 37
Category	Applies to problems in:	
a. Plans	One of the plans developed for the project	
b. Concept	The operational concept	
c. Requirements	The system or software requirements	

The design of the system or software

Test plans, test descriptions, or test reports

The user, operator, or support manuals

The software code

A database or data file

Other software products

f.

d. Design

h. Manuals

Other

Database/data file

g. Test information

e. Code

Driority Applies if a problem sould

FIGURE 4. Categories to be used for classifying problems in software products.

Priority	Applies if a problem could:
1	a. Prevent the accomplishment of an operational or mission essential capability
	b. Jeopardize safety, security, or other requirement designated "critical"
2	Adversely affect the accomplishment of an operational or mission essential capability and no work-around solution is known
	b. Adversely affect technical, cost, or schedule risks to the project or to life cycle support of the system, and no work-around solution is known
3	Adversely affect the accomplishment of an operational or mission essential capability but a work-around solution is known
	b. Adversely affect technical, cost, or schedule risks to the project or to life cycle support of the system, but a work-around solution is known
4	Result in user/operator inconvenience or annoyance but does not affect a required operational or mission essential capability
	<ul> <li>Result in inconvenience or annoyance for development or support personnel, but does not prevent the accomplishment of those responsibilities</li> </ul>
5	Any other effect
	<ul> <li>a. Result in user/operator inconvenience or annoyance but does not affect required operational or mission essential capability</li> <li>b. Result in inconvenience or annoyance for development or support personnel, but does not prevent the accomplishment of those responsibilities</li> </ul>

FIGURE 5. Priorities to be used for classifying problems.

D.1 <u>Scope</u>. This appendix identifies the software products that are to undergo software product evaluations, identifies the criteria to be used for each evaluation, and contains a default set of definitions for the evaluation criteria. This appendix is a mandatory part of the standard, subject to the following conditions: 1) these requirements may be tailored by the acquirer, 2) the developer may use alternate criteria or definitions if approved by the acquirer, and 3) if the development of a given software product has been tailored out of the standard, the requirement

Required evaluations. Figure 6 identifies the software products that are to undergo

software product evaluations and states the criteria to be applied to each one. Each software product and criterion is labelled for purposes of identification and tailoring. For convenience, they may be treated as subparagraphs of this paragraph (referring to the first criterion, for example, as D.3.1.a). The software products are expressed in lower case letters to convey generic products, not necessarily in the form of hard-copy documents. Evaluations of system-level products are to be interpreted as participation in these evaluations. Some of the criteria are subjective. Because of this, there is no requirement to prove that the criteria have been met; the requirement is to perform the evaluations using these criteria and to identify possible problems

Appendix D

APPENDIX D

Page 38

to evaluate that product does not apply.

D.2 Applicable documents. This section is not applicable to this appendix.

MIL-STD-498

D.3

D.4

for discussion and resolution.

(PDF version)

6 that may not be self-explanatory. The criteria are listed in alphabetical order, matching as closely as possible the wording used in Figure 6.

D.4.1 <u>Accurately describes (an item)</u>. This criterion, applied to user/operator/programmer instructions and to the "as built" design and version descriptions, means that the instructions or descriptions are correct depictions of the software or other item described.

D.4.2 Adequate test cases, procedures, data, results. Test cases are adequate if they cover all

applicable requirements or design decisions and specify the inputs to be used, the expected results, and the criteria to be used for evaluating those results. Test procedures are adequate

Criteria definitions. The following paragraphs provide definitions for the criteria in Figure

if they specify the steps to be followed in carrying out each test case. Test data are adequate if they enable the execution of the planned test cases and test procedures. Test or dry run results are adequate if they describe the results of all test cases and show that all criteria have been met, possibly after revision and retesting.

D.4.3 Consistent with indicated product(s). This criterion means that: (1) no statement or representation in the other

D.4.3 <u>Consistent with indicated product(s)</u>. This criterion means that: (1) no statement or representation in one software product contradicts a statement or representation in the other software products, (2) a given term, acronym, or abbreviation means the same thing in all of the software products, and (3) a given item or concept is referred to by the same name or description in all of the software products.

D.4.4 Contains all applicable information in (a specified DID). This criterion uses the DIDs to specify the required content of software products, regardless of whether a deliverable document has been ordered. Allowances are to be made for the applicability of each DID topic. The formatting specified in the DID (required paragraphing and numbering) are not relevant to this evaluation.

		Evaluation Criteria						
	Software Product	Contains all applic info in:		Meets CDRL, if applic.	Under- stand- able	Intern. consis- tent	Follows SW dev plan	Additional Criteria
1.	Software development plan (5.1.1)	a. SDP DID	b.	C.	d.	e.	f. (Up- dates)	g. Covers all activities/deliverables in SOW and CDRL h. Consistent with other project plans i. Presents a sound approach to the development
2.	Software test plan (5.1.2, 5.1.3)	a. STP DID	b.	C.	d.	e.	f.	<ul> <li>g. Covers all software-related qualification activities in the SOW</li> <li>h. Covers all requirements for the items under test</li> <li>i. Consistent with other project plans</li> <li>j. Presents a sound approach to the testing</li> </ul>
3.	Software installation plan (5.1.4)	a. SIP DID	b.	C.	d.	e.	f.	g. Covers all user site installation activities in the SOW h. Consistent with other project plans i. Presents a sound approach to the installation
4.	Software transition plan (5.1.5)	a. STrP DID	b.	C.	d.	e.	f.	g. Covers all transition-related activities in the SOW h. Consistent with other project plans i. Presents a sound approach to the transition
5.	Operational concept (5.3.2)	a. OCD DID	b.	C.	d.	e.	f.	g. Feasible
6.	System requirements (5.3.3)	a. SSS, IRS DIDs		C.	d.	e.	f.	g. Covers the operational concept h. Feasible i. Testable
7.	System-wide design decisions (5.4.1)	a. SSDI IDD, DBDI DIDs	D	C.	d.	e.	f.	g. Consistent with system requirements h. Feasible
8.	System architectural design (5.4.2)	a. SSDI IDD DIDs		C.	d.	e.	f.	g. Covers the system requirements h. Consistent with the system-wide design decisions i. Feasible
9.	CSCI requirements (5.5)	a. SRS, IRS DIDs		c.	d.	e.	f.	g. Covers system requirements allocated to the CSCI h. Feasible i. Testable

FIGURE 6. Software products and associated evaluation criteria.

	,	Evaluation Criteria						
	Software Product	Contains all applic. info in:	Meets SOW, if applic.	Meets CDRL, if applic.	Under- stand- able	Intern. consis- tent	Follows SW dev plan	Additional Criteria
10.	CSCI-wide design decisions (5.6.1)	a. SDD, IDD, DBDD DIDs	b.	C.	d.	e.	f.	g. Consistent with CSCI requirements h. Feasible
11.	CSCI architectural design (5.6.2)	a. SDD, IDD DIDs	b.	C.	d.	e.	f.	g. Covers CSCI requirements h. Consistent with CSCI-wide design decisions i. Feasible
12.	CSCI detailed design (5.6.3)	a. SDD, IDD, DBDD DIDs	b.	C.	d.	e.	f.	g. Covers CSCI requirements allocated to each unit h. Consistent with CSCI-wide design decisions
13.	Implemented software (5.7.1)	N/A	b.	C.	d.	e.	f.	g. Covers the CSCI detailed design
14.	CSCI qualification test descriptions (5.9.3)	a. STD DID	b.	C.	d.	e.	f.	g. Covers all CSCI requirements
15.	CSCI qualification test results (5.9.7)	a. STR DID	b.	C.	d.	e.	f.	g. Covers all planned CSCI qualification test cases h. Shows evidence that the CSCI meets its requirements
16.	System qualification test descriptions (5.11.3)	a. STD DID	b.	C.	d.	e.	f.	g. Covers all system requirements
17.	System qualification test results (5.11.7)	a. STR DID	b.	C.	d.	e.	f.	g. Covers all planned system qualification test cases h. Shows evidence the system meets its requirements
18.	Executable software (5.12.1, 5.13.1)	N/A	b.	C.	d.	e.	f.	g. Meets delivery requirements h. All software necessary for execution is present i. Version exactly matches version that passed testing j. Deliverable media accurately labelled

FIGURE 6. Software products and associated evaluation criteria - continued.

	Software Product	Contains all applic. info in:	Meets SOW, if applic.	Meets CDRL, if applic.	Under- stand- able	Intern. consis- tent	Follows SW dev plan	Additional Criteria	
19.	Software version descriptions (5.12.2, 5.13.3)	a. SVD DID	b.	C.	d.	e.	f.	g. Accurately identifies the version of each software component (file, unit, CSCI, etc.) delivered h. Accurately identifies the changes incorporated	
20.	Software user manuals (5.12.3.1)	a. SUM DID	b.	C.	d.	e.	f.	g. Accurately describes software installation and use to the intended audience of this manual	
21.	Software input/ output manuals (5.12.3.2)	a. SIOM DID	b.	C.	d.	e.	f.	g. Accurately describes software input/output to the intended audience of this manual	
22.	Software center operator manuals (5.12.3.3)	a. SCOM DID	b.	C.	d.	e.	f.	g. Accurately describes software installation and operation to the intended audience of this manual	
23.	Computer operation manuals (5.12.3.4)	a. COM DID	b.	C.	d.	e.	f.	g. Accurately describes the operational characteristics of the computer	
24.	Source files (5.13.2)	a. SPS DID	b.	C.	d.	e.	f.	g. Meets delivery requirements h. All required software is present i. Version exactly matches version that passed testing j. Deliverable media accurately labelled	
25.	"As built" CSCI design and related information (5.13.4)	a. SPS DID	b.	C.	d.	e.	f.	g. Accurately describes the "as built" design of the CSCI h. Accurately describes compilation/build procedures i. Accurately describes modification procedures j. Source files cover all units in the CSCI design k. Measured resource utilization meets CSCI requirements	
26.	"As built" system design (5.13.5)	a. SSDD DID	b.	C.	d.	e.	f.	g. Accurately describes the "as built" system design	

**Evaluation Criteria** 

FIGURE 6. Software products and associated evaluation criteria - continued.

		Evaluation Criteria							
	Software Product	Contains all applic. info in:	Meets SOW, if applic.	Meets CDRL, if applic.	Under- stand- able	Intern. consis- tent	Follows SW dev plan	Additional Criteria	
27.	Computer programming manuals (5.13.6.1)	a. CPM DID	b.	C.	d.	e.	f.	g. Accurately describes the programming features of the computer	
28.	Firmware support manuals (5.13.6.2)	a. FSM DID	b.	C.	d.	e.	f.	g. Accurately describes firmware programming features	
29.	Sampling of software development files (5.7.2, 5.7.3, 5.8.1, 5.8.4, 5.9.4, 5.10.1, 5.10.4, 5.11.4)	N/A	b.	N/A	d.	e.	f.	g. Contents are current with the ongoing effort h. Adequate unit test cases/procedures/data/results i. Adequate unit integration test cases/procedures/data/results j. Adequate CSCI qualification dry run results k. Adequate CSCI/HWCI integration test cases/procedures/data/results l. Adequate system qualification dry run results	

FIGURE 6. Software products and associated evaluation criteria - continued.

D.4.5 <u>Covers (a given set of items)</u>. A software product "covers" a given set of items if every item in the set has been dealt with in the software product. For example, a plan covers the SOW if every provision in the SOW is dealt with in the plan; a design covers a set of requirements if every requirement has been dealt with in the design; a test plan covers a set of requirements if every requirement is the subject of one or more tests. "Covers" corresponds to the downward traceability (for example, from requirements to design) in the requirement, design, and test

Appendix D

MIL-STD-498

D.4.10

planning/description DIDs.

(PDF version)

Page 43

D.4.6 <u>Feasible</u>. This criterion means that, in the knowledge and experience of the evaluator, a given concept, set of requirements, design, test, etc. violates no known principles or lessons learned that would render it impossible to carry out.
 D.4.7 Follows software development plan. This criterion means that the software product shows

evidence of having been developed in accordance with the approach described in the software development plan. Examples include following design and coding standards described in the

plan. For the software development plan itself, this criterion applies to updates to the initial plan.

D.4.8 <u>Internally consistent</u>. This criterion means that: (1) no two statements or representations in a software product contradict one another, (2) a given term, acronym, or abbreviation means the same thing throughout the software product, and (3) a given item or concept is referred to by

the same name or description throughout the software product.

D.4.9 <u>Meets CDRL, if applicable</u>. This criterion applies if the software product being evaluated is specified in the CDRL and has been formatted for delivery at the time of evaluation. It focuses on the format, markings, and other provisions specified in the CDRL, rather than on content, covered by other criteria.

Statement of Work provisions regarding it. For example, the Statement of Work may place constraints on the operational concept or the design.

D.4.11 Presents a sound approach. This criterion means that, based on the knowledge and

Meets SOW, if applicable. This criterion means that the software product fulfills any

experience of the evaluator, a given plan represents a reasonable way to carry out the required activities.

D.4.12 <u>Shows evidence that (an item under test) meets its requirements</u>. This criterion means that recorded test results show that the item under test either passed all tests the first time or was revised and retested until the tests were passed.

D.4.13 <u>Testable</u>. A requirement or set of requirements is considered to be testable if an objective and feasible test can be designed to determine whether each requirement has been met.

D.4.14 <u>Understandable</u>. This criterion means "understandable by the intended audience." For example, software products intended for programmer-to-programmer communication need not be understandable by non-programmers. A product that correctly identifies its audience (based on information in Block 3 of the corresponding DID) and is considered understandable to that audience meets this criterion.

## APPENDIX E

## CANDIDATE JOINT MANAGEMENT REVIEWS

- E.1 <u>Scope</u>. This appendix describes a candidate set of joint management reviews that might be held during a software development project. This appendix is not a mandatory part of this standard. The information provided is intended for guidance only.
- E.2 <u>Applicable documents</u>. This section is not applicable to this appendix.
- E.3 <u>Assumptions</u>. This appendix makes the following assumptions:
  - a. The acquirer has reviewed the subject products in advance, and one or more joint technical reviews have been held to resolve issues, leaving the joint management review as a forum to resolve open issues and reach agreement as to the acceptability of each product.
  - b. Any of the reviews may be conducted incrementally, dealing at each review with a subset of the listed items or a subset of the system or CSCI(s) being reviewed.
- might be held during a software development project. There is no intent to require these reviews or to preclude alternatives or combinations of these reviews. The objectives supplement those given in 5.18.2.

Candidate reviews. Given below is a set of candidate joint management reviews that

- E.4.1 <u>Software plan reviews</u>. These reviews are held to resolve open issues regarding one or more of the following:
  - a. The software development plan
  - b. The software test plan

E.4

- c. The software installation plan
- d. The software transition plan
- E.4.2 <u>Operational concept reviews</u>. These reviews are held to resolve open issues regarding the operational concept for a software system.
- E.4.3 <u>System/subsystem requirements reviews</u>. These reviews are held to resolve open issues regarding the specified requirements for a software system or subsystem.
- E.4.4 <u>System/subsystem design reviews</u>. These reviews are held to resolve open issues regarding one or more of the following:
  - a. The system- or subsystem-wide design decisions
  - b. The architectural design of a software system or subsystem
- E.4.5 <u>Software requirements reviews</u>. These reviews are held to resolve open issues regarding the specified requirements for a CSCI.

E.4.6 <u>Software design reviews</u>. These reviews are held to resolve open issues regarding one or more of the following:

- a. The CSCI-wide design decisions
- b. The architectural design of a CSCI
- c. The detailed design of a CSCI or portion thereof (such as a database)

E.4.7 <u>Test readiness reviews</u>. These reviews are held to resolve open issues regarding one or more of the following:

a. The status of the software test environment

of CSCI qualification testing or system qualification testing.

- b. The test cases and test procedures to be used for CSCI qualification testing or system qualification testing
- c. The status of the software to be tested

E.4.9 Software usability reviews. These reviews are held to resolve open issues regarding one

E.4.8 Test results reviews. These reviews are held to resolve open issues regarding the results

- or more of the following:
  - a. The readiness of the software for installation at user sitesb. The user and operator manuals
  - c. The software version descriptions
  - c. The software version descriptions
  - d. The status of installation preparations and activities
- one or more of the following:

E.4.10 Software supportability reviews. These reviews are held to resolve open issues regarding

- a. The readiness of the software for transition to the support agency
- b. The software product specifications
- c. The software support manuals
- d. The software version descriptions
- e. The status of transition preparations and activities, including transition of the software development environment, if applicable
- E.4.11 <u>Critical requirement reviews</u>. These reviews are held to resolve open issues regarding the handling of critical requirements, such as those for safety, security, and privacy.

MIL-STD-498 Page 46 (PDF version) Appendix F

# APPENDIX F

## CANDIDATE MANAGEMENT INDICATORS

- Scope. This appendix identifies a set of management indicators that might be used on a software development project. This appendix is not a mandatory part of this standard. The information provided is intended for guidance only.
- F.2 Applicable documents. This section is not applicable to this appendix.

F.1

F.3

be used on a software development project. There is no intent to impose these indicators or to preclude others.

Candidate indicators. Given below is a set of candidate management indicators that might

- a. Requirements volatility: total number of requirements and requirement changes over time.
- planned and actual number of units, lines of code, or other size measurement over time.
- c. Software staffing: planned and actual staffing levels over time.
- d. Software complexity: complexity of each software unit.
- unit tested, and integrated over time. f. Problem/change report status: total number, number closed, number opened in the

e. Software progress: planned and actual number of software units designed, implemented,

- current reporting period, age, priority.
- g. Build release content: planned and actual number of software units released in each build.
- h. Computer hardware resource utilization: planned and actual use of computer hardware resources (such as processor capacity, memory capacity, input/output device capacity, auxiliary storage device capacity, and communications/network equipment capacity) over time.
- Milestone performance: planned and actual dates of key project milestones. i.
- j. Scrap/rework: amount of resources expended to replace or revise software products after they are placed under project-level or higher configuration control.
- k. Effect of reuse: a breakout of each of the indicators above for reused versus new software products.

#### APPENDIX G

# GUIDANCE ON PROGRAM STRATEGIES, TAILORING, AND BUILD PLANNING

G.1 <u>Scope</u>. This appendix identifies three of the program strategies used by DoD and shows how MIL-STD-498 can be applied under each of these strategies and on a project involving reengineering. This appendix is not a mandatory part of the standard. The information provided is intended for guidance only.

- G.2 <u>Applicable documents</u>. Documents cited in this appendix are as follows:
  - a. DODI 5000.2, Defense Acquisition Management Policies and Procedures

G.3

 DODI 8120.2, Automated Information System Life-Cycle Management Process, Review, and Milestone Approval

Candidate program strategies. DODI 8120.2 describes three basic program strategies

- plus a generic strategy called "other," encompassing variations, combinations, and alternatives to the three. DODI 5000.2 identifies similar strategies, called acquisition strategies. The three basic strategies are summarized below and in Figure 7.
  - a. <u>Grand design</u>. The "grand design" strategy (not named in DODI 5000.2 but treated as one strategy) is essentially a "once-through, do-each-step-once" strategy. Simplistically: determine user needs, define requirements, design the system, implement the system, test, fix, and deliver.
  - b. <u>Incremental</u>. The "incremental" strategy (called "Preplanned Product Improvement" in DODI 5000.2) determines user needs and defines the system requirements, then performs the rest of the development in a sequence of builds. The first build incorporates part of the planned capabilities, the next build adds more capabilities, and so on, until the system is complete.
  - c. <u>Evolutionary</u>. The "evolutionary" strategy (called "evolutionary" in both DOD Instructions) also develops a system in builds, but differs from the incremental strategy in acknowledging that the user need is not fully understood and all requirements cannot be defined up front. In this strategy, user needs and system requirements are partially defined up front, then are refined in each succeeding build.

Program Strategy	Define All Requirements First?	Multiple Development Cycles?	Field Interim Software?
Grand Design	Yes	No	No
Incremental (Preplanned Product Improvement)	Yes	Yes	Maybe
Evolutionary	No	Yes	Yes

FIGURE 7. Key features of three DOD program strategies.

G.4 <u>Selecting an appropriate program strategy</u>. The program strategy is selected by the acquirer, but may be proposed by prospective or selected developers. Figure 8 illustrates a risk analysis approach for selecting an appropriate strategy. The approach consists of listing risk items (negatives) and opportunity items (positives) for each strategy; assigning each item a risk or opportunity level of High, Medium, or Low; and making a decision on which strategy to use based on a trade-off among the risks and opportunities. The fill-ins shown are sample considerations only. An actual analysis may use others. The "DECISION" entry on the bottom line shows which strategy was selected.

Relationship of MIL-STD-498 to program strategies. The program strategy usually applies to the overall system. The software within the system may be acquired under the same strategy or under a different one, such as requiring that all software be finalized in the first build of the system. Figures 9, 10, and 11 show how MIL-STD-498 might be applied under each of the program strategies identified in G.3. Figure 12 shows how MIL-STD-498 might be applied on a reengineering project. All four figures are, by necessity, simplified. For example, they show MIL-STD-498 activities in sequence when they might actually be ongoing, overlapping, or iterative; they show each software product as a single entity, without depicting early drafts or updates; and they represent each software product by the name of the corresponding DID, when the actual software product is the information called for by the DID, not necessarily in the form of a hard-copy document.

overall contract, leaving it to the developer to lay out the software builds and propose the tailoring for each build. Alternatively, the acquirer might lay out the software builds and specify the tailoring for each as part of the contract. The approach selected will be project-dependent. The paragraphs below provide guidelines for planning the builds and tailoring the standard without attempting to divide these activities between the acquirer and developer.

G.6.1 Identifying builds and their objectives. The first step in software build planning is to lay out a series of one or more builds and to identify the objectives of each build. The top part of

project and tailoring MIL-STD-498 for each build may be accomplished in several ways. The acquirer might, for example, select an overall program strategy and tailor the standard for the

Planning software builds and tailoring MIL-STD-498. Planning the software builds on a

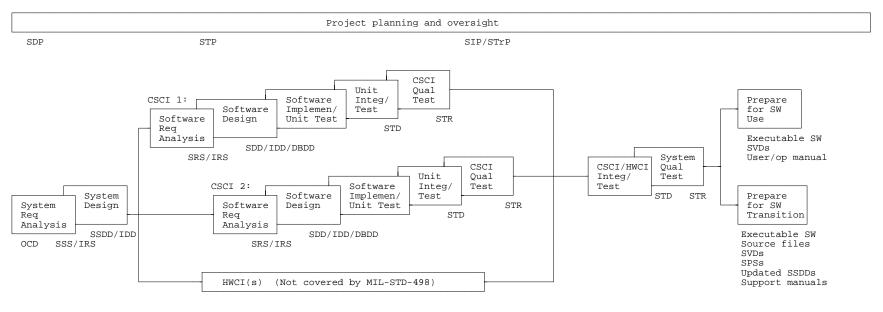
G.6

Figure 13 illustrates such planning. In the example, the system/subsystem specification (SSS) already exists and fulfillment of its requirements is divided into four builds, two of which will be prototypes delivered to a selected set of users, and two of which will actually be fielded. A further objective of Build 4 is transitioning the software to the designated support agency. An actual project would expand on these objectives.

G.6.2 Identifying the MIL-STD-498 activities to be performed in each build. The next step in build planning is identifying which MIL-STD-498 activities apply in each build and determining the extent to which they apply. The lower part of Figure 13 shows the start of such planning. Listed on the left are the paragraphs of MIL-STD-498. The worksheet entries indicate in which builds each activity is to be performed and include any notes regarding the nature of each activity in each build. For example, the figure shows that each build will include software development planning (5.1.1), but that the nature of that planning changes in each build. Some activities will not apply at all in a given build, some will apply identically in all builds, and some will apply differently in different builds. Since some aspects of the project, such as number and type of CSCIs, may not have been identified at the time the worksheet is being filled out, completion of the worksheet may itself be incremental. The following guidelines apply:

Grand Design		Incremental Evolutionary		Evolutionary		
Risk Item (Reasons against this strategy)	Risk Level	Risk Item (Reasons against this strategy)	Risk Level	Risk Item (Reasons against this strategy)	Risk Level	
- Requirements are not well understood	Н	- Requirements are not well understood	Н			
System too large to do all at once	М	User prefers all capabilities at first delivery	М	User prefers all capabilities at first delivery	М	
- Rapid changes in mission technology anticipatedmay change the requirements	н	- Rapid changes in mission technology are expectedmay change the requirements	Н			
- Limited staff or budget available now	M					
Opportunity Item (Reasons to use this strategy)	Opp. Level	Opportunity Item (Reasons to use this strategy)	Opp. Level	Opportunity Item (Reasons to use this strategy)	Opp. Level	
User prefers all capabilities at first delivery	М	- Early capability is needed	Н	- Early capability is needed	Н	
User prefers to phase out old system all at once	L	System breaks naturally into increments	М	- System breaks naturally into increments	М	
		- Funding/staffing will be incremental	Н	- Funding/staffing will be incremental	н	
				User feedback and monitoring of technology changes is needed to understand full requirements	Н	
				DECISION: USE THIS STRATEGY		

FIGURE 8. Sample risk analysis for determining the appropriate program strategy.



SW devel environment, SW configuration management, SW product evaluation, SW quality assurance, corrective action, joint reviews, risk management, software management indicators, security/privacy, interface with IV&V, coordination with associate developers, improvement of project processes

Note: All activities may be more ongoing, overlapping, and iterative than the figure is able to show.

FIGURE 9. One possible way of applying MIL-STD-498 to the Grand Design program strategy.

BUILD 1: Establish system and software requirements and install software implementing a subset of those requirements at user sites Project planning and oversight SDP (focus on Build 1) STP for Build 1 SIP for Build 1; Preliminary STrP CSCI Prepare Unit. Oual for SW CSCT 1: Software Inteq/ Test IIse Implemen/ Software Test Software Design Unit Test STR for Build 1 Executable SW STD for Build 1 SVDs Rea User/op manuals for Analysis System Partial SDD/IDD/DBDD CSCI CSCI/HWCI Oual Build 1 SRS/IRS\* Unit Oual Inteq/ Test Software Inteq/ Test. Test. System CSCI 2: Software Implemen/ Test CTS (No System Design Software Design Unit Test STR for for Build 1 Software Rea Rea STD for Build 1 Transition) Analysis Analysis Build 1 SSDD/IDD\* Partial SDD/IDD/DBDD (All activities may be more OCD\* SSS/IRS\* SRS/IRS\* ongoing, overlapping, and iterative \*Intended to be than the figure is able to show)

SW devel environment, SW configuration management, SW product evaluation, SW quality assurance, corrective action, joint reviews, other activities

(Not covered by MIL-STD-498)

complete and stable

HWCI(s)

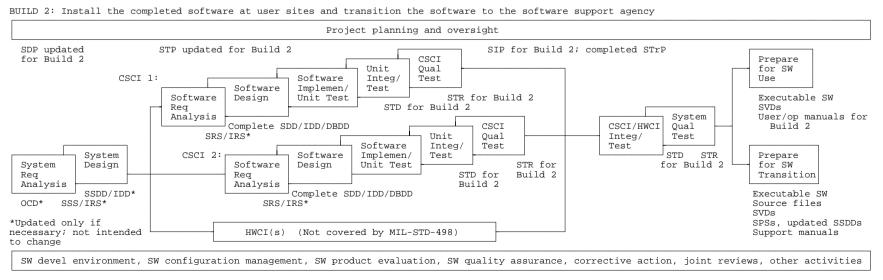
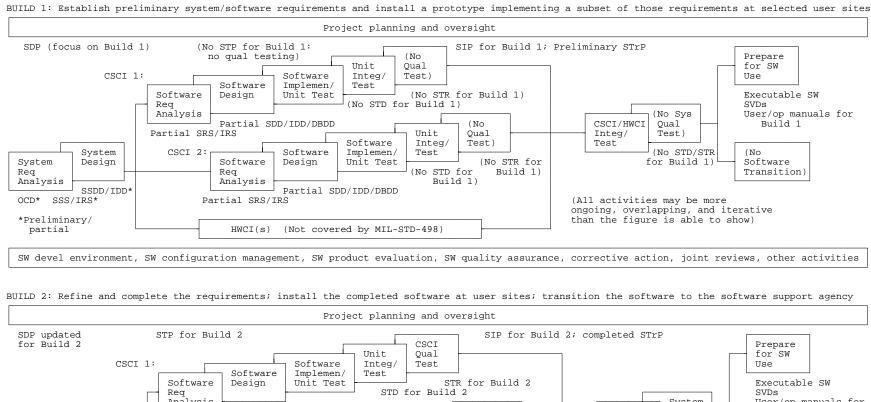
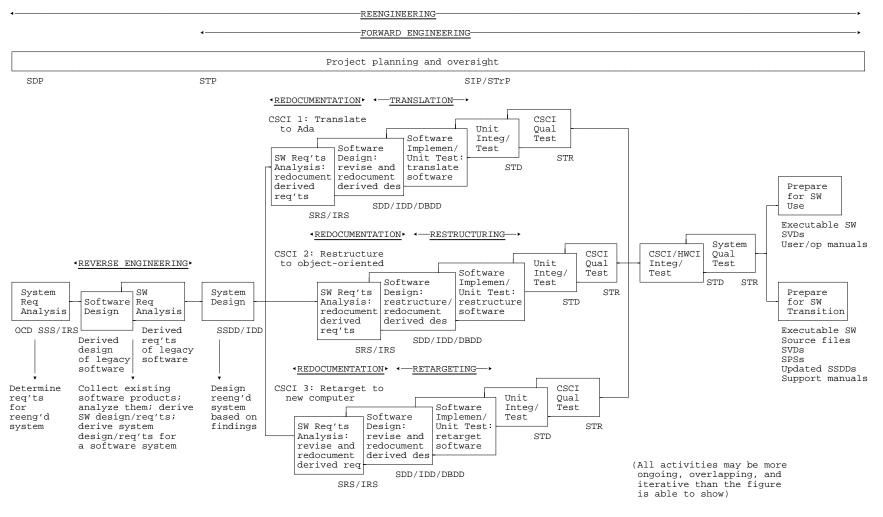


FIGURE 10. One possible way of applying MIL-STD-498 to the Incremental program strategy.



Analysis System User/op manuals for CSCI/HWCI Build 2 SDD/IDD/DBDD\* CSCI Oual SRS/IRS\* Unit Test Oual Integ/ Software Inteq/ Test Test CSCI 2: Implemen/ STD STR System Software Test Prepare Design Software Design Unit Test STR for for Build 2 for SW System Build 2 STD for Transition Req Req Build 2 Analysis Analysis SSDD/IDD\* SDD/IDD/DBDD\* Executable SW SSS/IRS\* SRS/IRS\* Source files OCD\* SVDs \* Refined from Build 1 SPSs, updated SSDDs and completed HWCI(s) (Not covered by MIL-STD-498) Support manuals SW devel environment, SW configuration management, SW product evaluation, SW quality assurance, corrective action, joint reviews, other activities

FIGURE 11. One possible way of applying MIL-STD-498 to the Evolutionary program strategy.



SW devel environment, SW configuration management, SW product evaluation, SW quality assurance, corrective action, joint reviews, risk management, software management indicators, security/privacy, interface with IV&V, coordination with associate developers, improvement of project process

FIGURE 12. One possible way of applying MIL-STD-498 to a reengineering project.

BUI	ILD PLANNING WORKSHEET	Build			
FOR MIL-STD-498		1	2	3	4
Identify at right the objectives of each build     Indicate below which activities are to be accomplished during the development of each build. Add clarifying notes as needed.		Deliver to selected users an operational prototype that meets the following system-level requirements: SSS-1, SSS-5, SSS-1250	Deliver to selected users an operational prototype that meets the requirements of Build 1 plus: SSS-2, SSS-3, SSS-15,, SSS-1249	Deliver to all users a tested system that meets the requirements of Builds 1 and 2 plus: SSS-4, SSS-7, SSS-10,, SSS-1248	Deliver to all users a tested system that meets all system-level requirements; transition to designated support agency
Para	Activity				
5.1	PROJECT PLANNING AND OVERSIGHT				
5.1.1	Plan the software development effort	Yes: Plan Build 1 in detail; Builds 2-4 in general	Yes: Plan Build 2 in detail; Builds 3-4 in general	Yes: Plan Build 3 in detail; Build 4 in general	Yes: Plan Build 4 in detail
5.1.2	Plan for CSCI qualification testing	No: No CSCI qual testing in this build	No: No CSCI qual testing in this build	Yes: Plan for CSCI qual testing in this build	Yes: Update for CSCI qual testing in this build
5.1.3	Plan for system qualification testing	No: No system qual testing in this build	No: No system qual testing in this build	Yes: Plan for system qual testing in this build	Yes: Update for system qual testing in this build
5.1.4	Plan for installing software at user sites	No: Let users install on their own	No: Let users install on their own	Yes: Plan to install at user sites	Yes: Update as needed for installation of Bld 4
5.1.5	Plan for transitioning software to the support agency	Yes: Very preliminary planning only	Yes: Update preliminary plans	Yes: Update preliminary plans	Yes: Finalize transition planning
5.1.6	Follow plans; perform management review	Yes: For those plans that are in effect	Yes: For those plans that are in effect	Yes: For those plans that are in effect	Yes: For those plans that are in effect
5.2	ESTABLISHING A SOFTWARE DEVEL ENVIRONMENT				
5.2.1	Establish a software engineering environment	Yes: As needed for Build 1	Yes: Update as needed for Build 2	Yes: Update as needed for Build 3	Yes: Update as needed for Build 4
5.2.2	Establish a software test environment	Yes: As needed for Build 1 testing	Yes: As needed for Build 2 testing	Yes: Set up fully for Build 3 qualification testing	Yes: Update as needed for Build 4 qualification testing

FIGURE 13. Example of build planning for a MIL-STD-498 project.

MIL-STD-498	(PDF version)	Appendix G	Page 55
a. Differen	nt decisions will ap	ply to different types of software on	• •

- can be shown within the entries of one worksheet or by using different worksheets for different types of software on a project. b. If early builds are devoted to experimentation, developing "throw-away" software to arrive
- at a system concept or system requirements, it may be appropriate to forgo certain formalities, such as coding standards, that will be imposed later on the "real" software. If the early software will be used later, such formalities may be appropriate from the start. These decisions are project-dependent.
- G.6.3 Recording tailoring decisions. Tailoring decisions made by the acquirer before the project begins are specified in the Statement of Work. Tailoring proposed by the developer may be communicated via feedback on draft solicitations, proposals written in response to solicitations, the software development plan, joint reviews during the project, or by other means of

communication. Refinements to the tailoring decisions may be ongoing as the project proceeds.

G.6.4 Scheduling the selected activities in each build. Another important step in build planning is scheduling the activities in each build. As with tailoring, the acquirer may set forth general

Those involving contractual changes should be handled accordingly.

milestones and have the developer provide specifics or may provide specific schedules. The following guidelines apply: a. A common mistake is to treat all CSCIs as though they must be developed in "lock-step,"

reaching key milestones at the same time. Allowing CSCIs to be on different schedules

- can result in more optimum development. b. A similar mistake is to treat software units as though they must be developed in "lock-
- step," all designed by a certain date, implemented by a certain date, etc. Flexibility in the scheduling of software units can also be effective.
- c. The activities in MIL-STD-498 need not be performed sequentially. Several may be taking place at one time, and an activity may be performed continually or intermittently throughout a build or over multiple builds. The activities in each build should be laid out in the manner that best suits the work to be done.

MIL-STD-498 Page 56 (PDF version) Appendix H

## APPENDIX H

# **GUIDANCE ON ORDERING DELIVERABLES**

H.1 Scope. This appendix provides guidance to the acquirer on the deliverables to be required on a software development project. This appendix is not a mandatory part of this standard. The information provided is intended for guidance only.

Ordering deliverables. MIL-STD-498 has been worded to differentiate between the

MIL-STD-498 has been structured to support a variety of

Applicable documents. This section is not applicable to this appendix.

H.2

H.3

deliverable should be ordered.

Scheduling deliverables.

- planning/engineering activities that make up a software development project and the generation of deliverables. A key objective of this wording is to eliminate the notion that the acquirer must order a given deliverable in order to have planning or engineering work take place. Under MIL-STD-498, the planning and engineering work takes place regardless of which deliverables are ordered, unless a given activity is tailored out of the standard. In addition, joint technical reviews have been included to review the results of that work in its natural form, without the generation of deliverables. Deliverables should be ordered only when there is a genuine need to have planning or engineering information transformed into a deliverable, recognizing that this transformation requires time and effort that would otherwise be spent on the engineering effort. Block 3 of each DID provides information helpful in deciding whether the corresponding
- program strategies and to provide the developer flexibility in laying out a software development process that will best suit the work to be done. All of this flexibility can be canceled by rigid scheduling of deliverables on the CDRL. If the CDRL lays out a strict "waterfall" sequence of deliverables, little room is left to propose innovative development processes. If the CDRL forces all CSCIs into lock-step with each other, little room is left to develop the CSCIs in an optimum order. To the maximum extent possible, the CDRL should avoid such pre-determination, leaving the door open for incremental delivery of software products, staggered development of CSCIs, and other variations to optimize the software development effort. The developer's software development plan will lay out a proposed schedule that meets the constraints in the CDRL. Final agreement on scheduling can take place at that time.
- H.5 Format of deliverables. Traditional deliverables take the form of paper documents exactly following DID formats. While this form works well for some deliverables, it is not the only form, and alternatives should be considered. One variation from paper documents is word processing files containing those documents. This format saves paper, but still requires the developer to format the information as required by the DID. Another variation is specifying that a paper or word processor document is to include all DID contents but may be in the developer's format. Yet another variation is allowing deliverables to take forms that are not traditional documents at all, such as data in computer-aided software engineering (CASE) tools. These variations in required format can be specified on the CDRL, minimizing the time spent transforming actual work products into deliverables.
- H.6 Tailoring the DIDs. Tailoring the DIDs consists of deleting requirements for unneeded information and making other changes that do not increase the required workload, such as combining two documents under one cover. DID tailoring for deliverables is specified in Block 16 of the CDRL.

## APPENDIX I

## CONVERSION GUIDE FROM DOD-STD-2167A AND DOD-STD-7935A

- I.1 <u>Scope</u>. This appendix provides a conversion guide from DOD-STD-2167A and DOD-STD-7935A, the two standards that were merged to form MIL-STD-498. It maps key terms from each of these standards to their counterparts in MIL-STD-498 and shows the relationship of the DIDs required by these standards to their counterparts in MIL-STD-498. This appendix is not a mandatory part of the standard. The information provided is intended for guidance only.
- I.2 <u>Applicable documents</u>. This appendix references the following standards, both of which are superseded by this standard:
  - a. DOD-STD-2167A, Defense System Software Development, 29 February 1988
  - b. DOD-STD-7935A, DoD Automated Information System Documentation Standards, 31 October 1988
- I.3 <u>Mapping of key terms</u>. Figure 14 identifies selected terms in MIL-STD-498 and states their counterparts in DOD-STD-2167A and DOD-STD-7935A.

MIL-STD-498 Term	DOD-STD-2167A Counterpart	DOD-STD-7935A Counterpart
Acquirer	Contracting agency	User Group (no distinction made between acquirer and user roles)
Developer	Contractor (covers Government agency or contractor)	Development Group (covers Government agency or contractor)
Implementation	Coding	Development, production, coding, database generation
Installation (at user sites)	Deployment	Deployment, implementation, installation
Software unit	Computer software component and computer software unit	Software unit
Computer Software Configuration Item (CSCI)	Computer Software Configuration Item (CSCI)	Program, computer program
Software support	Software support	Software maintenance
Software system (consisting of software and possibly computers)	System (No specific term used to distinguish this type of system)	Automated Information System, system
Hardware-software system (where the hardware may be other than computers)	System (No specific term used to distinguish this type of system)	(This type of system not covered by DOD-STD-7935A)

MIL-STD-4	98 (PDF version	on)	Appendix I			Page 58
I.4 <u>Ma</u>	pping of DIDs.	Figure 15 ide	entifies the DOD	-STD-7935A	DIDs and tells	which MIL-
STD-498 F	IDs contain the	eir contents. E	igure 16 provide	s a similar ma	apping from the	DOD-STD-

STD-498 DIDs cont 2167A DIDs to the MIL-STD-498 DIDs. Figure 17 provides the reverse mapping, identifying the MIL-STD-498 DIDs and telling which DOD-STD-2167A and/or DOD-STD-7935A DIDs formed the basis for each.

DOD-STD-7935A DID	Incorporated into These MIL-STD-498 DIDs
Functional Description (FD)	System concepts into Operational Concept Description (OCD) System requirements into System/Subsystem Specification (SSS) Development planning into Software Development Plan (SDP)
System/Subsystem Specification (SS)	System requirements into System/Subsystem Specification (SSS) System design into System/Subsystem Design Description (SSDD)
Software Unit Specification (US)	Requirement information into Software Requirements Specification (SRS) and Interface Requirements Specification (IRS) Design information into Software Design Description (SDD) and Interface Design Description (IDD)
Database Specification (DS)	Database Design Description (DBDD)
Test Plan (PT)	High-level planning into Software Test Plan (STP) Detailed planning into Software Test Description (STD)
Test Analysis Report (RT)	Software Test Report (STR)
Users Manual (UM)	Software Input/Output Manual (SIOM)
End User Manual (EM)	Software User Manual (SUM)
Computer Operation Manual (OM)	Software Center Operator Manual (SCOM)
Maintenance Manual (MM)	Planning information into Software Transition Plan (STrP) Software description into Software Design Description (SDD) Maintenance procedures into Software Product Specification (SPS)
Implementation Procedures (IP)	Software Installation Plan (SIP)

FIGURE 15. Mapping of DOD-STD-7935A DIDs to MIL-STD-498 DIDs.

MIL-STD-498	(PDF version)	Appendix I Page 59
D	OD-STD-2167A DID	Incorporated into These MIL-STD-498 DIDs
Software Dev	velopment Plan (SDP)	Software Development Plan (SDP)
System/Segr	ment Specification (SSS)	System/Subsystem Specification (SSS)
System/Segr (SSDD)	ment Design Document	Operational concept into Operational Concept Description (OCD) System design into System/Subsystem Design Description (SSDD)
Software Red	quirements Specification (SF	RS) Software Requirements Specification (SRS)
Interface Red	quirements Specification (IR	S) Interface Requirements Specification (IRS)
Software Des	sign Document (SDD)	Software Design Description (SDD)
Interface Des	sign Document (IDD)	Interface Design Description (IDD)
Software Tes	st Plan (STP)	Software Test Plan (STP)
Software Tes	st Description (STD)	Software Test Description (STD)
Software Tes	st Report (STR)	Software Test Report (STR)
Computer Sy (CSOM)	stem Operator's Manual	Computer Operation Manual (COM)
Software Use	er's Manual (SUM)	Software User Manual (SUM)
Computer Re Document (C	esources Integrated Support CRISD)	Planning information into Software Transition Plan (STrP) Modification procedures into Software

FIGURE 16. Mapping of DOD-STD-2167A DIDs to MIL-STD-498 DIDs.

Software Product Specification (SPS)

Software Programmer's Manual (SPM)

Version Description Document (VDD)

Firmware Support Manual (FSM)

Product Specification (SPS)

Firmware Support Manual (FSM)

Software Version Description (SVD)

Software Product Specification (SPS)

Computer Programming Manual (CPM)

MIL-STD-498 DID	DOD-STD-2167A and DOD-STD-7935A Source DIDs
Software Development Plan (SDP)	2167A Software Development Plan (SDP) 7935A Functional Description (FD), section 7
Software Installation Plan (SIP)	7935A Implementation Procedures (IP)
Software Transition Plan (STrP)	2167A Comp Res Integ Sup Doc (CRISD) - planning info 7935A Maintenance Manual (MM) - planning info
Operational Concept Description (OCD)	2167A System/Segment Design Doc (SSDD), section 3 7935A Functional Description (FD), section 2
System/Subsystem Specification (SSS)	2167A System/Segment Specification (SSS) 7935A Functional Description (FD) - system req't info 7935A System/Subsystem Spec (SS) - system req't info
System/Subsystem Design Description (SSDD)	2167A System/Segment Design Document (SSDD) 7935A System/Subsystem Spec - system design info
Software Requirements Specification (SRS)	2167A Software Requirements Specification (SRS) 7935A Software Unit Specification (US) - req't info
Interface Requirements Specification (IRS)	2167A Interface Requirements Specification (IRS) 7935A SW Unit Specification (US) - interface req't info
Software Design Description (SDD)	2167A Software Design Document (SDD) 7935A Software Unit Specification (US) - design info 7935A Maintenance Manual (MM) - "as built" design info
Interface Design Description (IDD)	2167A Interface Design Document (IDD) 7935A SW Unit Specification (US) - interface design info
Database Design Description (DBDD)	7935A Database Specification (DS)
Software Test Plan (STP)	2167A Software Test Plan (STP) 7935A Test Plan (PT) - high-level information
Software Test Description (STD)	2167A Software Test Description (STD) 7935A Test Plan (PT) - detailed information
Software Test Report (STR)	2167A Software Test Report (STR) 7935A Test Analysis Report (RT)
Software Product Specification (SPS)	2167A Software Product Specification (SPS) 2167A CRISD - modification procedures 7935A MM - maintenance procedures
Software Version Description (SVD)	2167A Version Description Document (VDD)
Software User Manual (SUM)	2167A Software User's Manual (SUM) 7935A End User Manual (EM)
Software Center Operator Manual (SCOM)	7935A Computer Operation Manual (OM)
Software Input/Output Manual (SIOM)	7935A Users Manual (UM)
Computer Operation Manual (COM)	2167A Computer System Operator's Manual (CSOM)
Computer Programming Manual (CPM)	2167A Software Programmer's Manual (SPM)
Firmware Support Manual (FSM)	2167A Firmware Support Manual (FSM)

# INDEX

This index covers both MIL-STD-498 and its DIDs. Paragraphs in the DIDs are indicated by the DID

acronym followed by paragraph numbers; an overall DID is indicated by the DID acronym alone; paragraphs and figures in the standard have no preceding acronym. DID references that begin with "10.1" refer to paragraphs in Block 10, section 10.1 of the DID (General Instructions). All other DID references that do not cite a Block number refer to paragraphs in Block 10, section 10.2 of the DID (Content Requirements). Entries in **bold** indicate primary sources of information about a topic. The entry "et al" indicates that a topic (such as "software") appears too frequently to cite all references.

```
uisition strategies (see program strategies)
  nyms Appendix A
allocation
   allocation of computer hardware resources 4.2.5;
          SDP 4.2.5; SDD 4.1; SSDD 4.1
   allocation of requirements Fig 3, Fig 6; SDD 4.1, 6;
          SRS 5; SSDD 4.1, 5; SSS 5
ANSI/IEEE/EIA 1498 Foreword-1
application of MIL-STD-498 1.2
approval (by the acquirer) 3.3, 5.1.6, 5.7.1, 5.9.2,
      5.13.7, 5.18.1, 5.18.2, 5.19.7, C.1, D.1
architecture 3.4 (also see CSCI architectural design,
      system architectural design)
"as built" design descriptions 5.13.4, 5.13.5, Fig 2,
      Fig 3, Fig 6, D.4.1, Fig 17; SDP 5.13.4, 5.13.5;
      SPS 3, 5.1
associate developer 3.5, 5.19.6, Fig 9-12; SDP 5.19.6
assurance 4.2.4; SDP 4.2.4
      (also see software quality assurance)
   privacy assurance 4.2.4.3; SDP 4.2.4.3
   safety assurance 4.2.4.1; SDP 4.2.4.1
   security assurance 4.2.4.2; SDP 4.2.4.2
audits (configuration audits) 5.14.4; SDP 5.14.4
behavioral design 3.6, 5.4.1, 5.6.1, Fig 2, Fig 3;
      DBDD 3; OCD 3.3, 5.3; SDD 3; SSDD 3
builds 3.7, 5, Fig 1, G.3, G.5, Fig 10, Fig 11
   build planning guidance G.6, Fig 13
```

notes on interpreting activities for multiple builds

category classifications for problem reporting 5.17.2,

coding (see software implementation and unit testing)

compilers, compilation/build procedures 3.38, 5.13.7,

Fig 6: CPM 3: SPS 5.2, 5.3; STP 3.x.1; STrP 3.3

Fig 2, C.1, C.3, Fig 4; SDP 5.17.2

code standards 4.2.2, D.4.7, G.6.2; SDP 4.2.2;

commercial off-the-shelf (COTS) (see reuse,

reusable software products)

(also see corrective action)

5.1-5.16, 5.18

SPS 5.3

acceptance 3.1, 3.30, E.3; IRS 3; SRS 3; SSS 3

access for acquirer review **4.2.7**; SDP 4.2.7 access to information in a repository 6.4

acquirer (use of term "acquirer" in MIL-STD-498)

Foreword-4, 1.2.1, 3.2, Fig 14

```
all DIDs: Block 7; STrP 3.3
computer center, software center 5.12.3.2, 5.12.3.3;
      OCD 7.1; SCOM; SDP 5.12.3; SIOM; SIP 4;
computer hardware characteristics CPM 3, 4;
      FSM 3.x.1, 3.x.4, 4.1; SRS 3.10.1; SSDD 4.1;
      SSS 3.10.1; STrP 3.2
computer hardware resource utilization 4.2.5, 5.13.4,
      F.3; OCD 8.2; SDD 4.1; SDP 4.2.5; SPS 5.4, 6;
      SRS 3.10.2; SSDD 4.1; SSS 3.10.2
Computer Operation Manual (COM) 5.12.3.4, 6.2,
      Fig 4, Fig 6, E.4.9, Fig 9-12, Fig 16, Fig 17; COM;
      SDP 5.12.3
computer program 3.10
Computer Programming Manual (CPM) 5.13.6.1, 6.2,
      Fig 6, Fig 9-12, Fig 16, Fig 17; CPM; SDP 5.13.6
Computer Software Configuration Item (CSCI) 1.2.2,
      3.12, 3.24, Fig 14, et al
   CSCI architectural design 3.4, 5.6.2, Fig 3,
          Fig 6, E.4.6; SDD 4; SDP 5.6.2; SPS 5.1
   CSCI detailed design 3.45, 5.6.3, 5.13.4, Fig 3,
          Fig 6, E.4.6; SDD 5; SDP 5.6.3, 5.13.4;
          SPS 5.1 (also see Database Design
          Description, Interface Design Description)
   CSCI/HWCI integration and testing 4.1, Fig 1, 5.10,
          Fig 3, Fig 6, Fig 9-12; SDP 5.10
   CSCI qualification testing 3.28, 3.43, 4.1, Fig 1,
          5.1.2, 5.2.2, 5.9, 5.9.5, Fig 3, Fig 6, E.4.7, E.4.8,
          Fig 9-13; IRS 4; SDP 5.1.2, 5.9; SRS 4;
          STD; STP; STR
   CSCI requirements 5.5, 5.6.2, 5.7, 5.9, 5.9.3,
          Fig 2-4, Fig 6, Fig 9-12; DBDD 3, 4, 6; IDD 4;
          SDD 4.1, 5, 6; SDP 5.5; SPS 5.4, 6; SRS 3;
          STD 4.x.y.1, 5; STP 6
          (also see software requirements analysis,
          Software Requirements Specification,
          Interface Requirements Specification)
   CSCI-wide design decisions 3.6, 5.6.1, Fig 3,
          Fig 6, E.4.6; SDD 3, 4.1; SDP 5.6.1, 5.13.4;
          SPS 5.1
configuration management
          (see software configuration management)
Continuous acquisition and life-cycle support (CALS)
     Fig 2: all DIDs: Block 7
```

compliance with the contract 5.1.6, 5.16.3 computer-aided software engineering (CASE)

Foreword-3, 1.2.4.4, 3.38, 5.1.1, 6.4, Fig 2, H.5;

Foreword-4, 1.2.1 references to the contract Foreword-4, Foreword-5, 1.2.1, 1.2.2, 1.2.4.1, 3.1, 3.3, 3.16, 3.18, 3.26, 3.30, 3.39, 4.1, 4.2.3.1, 4.2.3.2, 4.2.4.4, 4.2.5, 4.2.7, 5.1, 5.1.1, 5.1.4-5.1.6, 5.2.3, 5.2.4, 5.4.1, 5.7.1, 5.12.4, 5.13.7, 5.14.1-5.14.5, 5.15.2, 5.16.1-5.16.3, 5.17.1, 5.17.2, 5.19.3-5.19.6, 6.2, 6.4, 6.5, B.3, G.6, G.6.3; all DIDs: Block 7 (7.1), 10.1.c, 10.1.h; SDP 4.1, 4.2.1, 4.2.2, 4.2.3.1, 4.2.3.2, 4.2.4-4.2.7, 5.1-5.19; SRS 3.11; SSS 3.16; STrP 7 Contract Data Requirements List (CDRL) 1.2.1, 5.1.1, 6.3, 6.4, 6.5, Fig 6, D.4.9, H.4, H.5, H.6; all DIDs: Block 7, 10.1.c contracting agency (see acquirer) contractor (see developer) conversion guide from DOD-STD-2167A and DOD-STD-7935A Appendix I corrective action, corrective action system 4.1, Fig 1, **5.17**, Fig 3, **Appendix C**, Fig 9-12; SDP 5.17 (also see problem reporting) cost cost benefit, cost-effectiveness Foreword-9, 4.2.3.2, 6.5, B.3 cost/schedule reporting, cost/schedule risks 5.18.1, 5.18.2, 5.19.1, **6.6**, B.3, Fig 5 critical requirements 4.2.4, Fig 5; DBDD 3; IRS 3.y; SDD 3; SDP 4.2.4; SRS 3.18; SSDD 3; SSS 3.18 critical requirements reviews E.4.11 privacy assurance **4.2.4.3**, 5.19.3, B.3, E.4.11 safety assurance 4.2.4.1, Fig 2, B.3, Fig 5, E.4.11 security assurance 4.2.4.2, 5.19.3, Fig 2, B.3, Fig 5, E.4.11 data elements/data element assemblies all DIDs: 10.1.h; DBDD 3, 4.x, 5.x; IDD 3.x; IRS 3.x; SDD 3, 4.3.x, 5.x; SIOM 5.1; SRS 3.2.x, 3.3.x, 3.4, 3.5; SSDD 3, 4.3.x; SSS 3.2.x, 3.3.x, 3.4, 3.5 data rights 4.2.3.1, B.3; STP 3.x.4; STrP 3.2, 3.3, 3.4 (also see licenses, licensing) data standardization, standard data descriptions all DIDs: 10.1.h Data Item Description (DID) Foreword-9, 1.2.3, 5.1.1, 5.13.6, **6.2**, 6.3, 6.4, 6.5, D.4.4, G.5, **Appendix H**, I.4, Fig 15-17 database **3.14**, 3.15, 3.32, 3.45, 5.7.1, 5.12.1, 5.13.1, 5.13.2, 6.4, Fig 4; SCOM 3.2, 3.3, 5.5.x.3;

contract, contract-specific application 1.2.2

use of term "contract" in MIL-STD-498

SIOM 3.2, 3.4, 5.1; SIP 4.x.5; SPS 3.1, 3.2; SRS 3.5, 3.10.3, 3.12; SSS 3.5, 3.10.3; STD 4.x.y.6; STP 3.x.1; SUM 3.2, 3.3 database design, Database Design Description (DBDD) **5.4.1**, **5.6.1**, **5.6.3**, 6.2, Fig 9-12, Fig 15, Fig 17; **DBDD**; SDD 3, 4.1, 5, 5.x, 6; SPS 5.1, 5.3; SSDD 3, 4.1 define (interpretation of "define" in MIL-STD-498) 1.2.4.3 definitions of software product evaluation criteria D.4

definitions of terms 3 deliverables, deliverable software products 1.2.1, 1.2.2, 3.16, 5.1.1 Notes 1-2, 5.2.5, 5.13.7, 5.14.5, 5.15.1; all DIDs: Block 7 guidance on ordering deliverables 6.5, Appendix H design 3.17 (also see "as built" design descriptions. behavioral design, CSCI architectural design, CSCI detailed design, CSCI-wide design decisions, Database Design Description, Interface Design Description, software design, Software Design Description, system architectural design, System/Subsystem Design Description, system-wide design decisions) design standards 4.2.2, D.4.7; DBDD 3, 4, 5; IDD 3; SDD 3, 4, 5; SDP 4.2.2; SPS 5.3; SSDD 3, 4 detailed requirements of MIL-STD-498 5 develop (interpretation of "develop" in MIL-STD-498) 1.2.4.3 developer (use of term "developer" in MIL-STD-498) Foreword-4, 1.2.1, 3.18, Fig 14 documentation Foreword-3, 3.19, 5.1.1; all DIDs: Block 7, 10.1.a, 10.1.i (also see Data Item Description) DOD-STD-1703 Foreword-3 DOD-STD-2167A Foreword-3 mapping between MIL-STD-498 DIDs and DOD-STD-2167A DIDS I.4, Fig 16, Fig 17 mapping of key MIL-STD-498 terms to MIL-STD-2167A I.3, Fig 14 DOD-STD-7935A Foreword-3 mapping between MIL-STD-498 DIDs and DOD-STD-7935A DIDs I.4, Fig 15, Fig 17 mapping of key MIL-STD-498 terms to MIL-STD-7935A I.3, Fig 14 dry run of qualification tests 5.9.4, 5.11.4, Fig 6, D.4.2; SDP 5.9.4, 5.11.4 error reporting (see problem reporting) evaluation 3.20 (also see Independent Verification and

product evaluations, software quality assurance, test case evaluation criteria) Evolutionary program strategy Foreword-3, **G.3**, **Fig 7**, Fig 8, Fig 11 executable software Fig 6 compilation/build procedures Fig 6; SPS 5.2, 5.3 delivery of executable software SPS 3.1

Validation, reusable software products, software

incorporating reusable software into the executable software Fig 3 installing executable software 5.12.4 preparing the executable software for software transition 5.13.1; SDP 5.13.1 preparing the executable software for software use **5.12.1**; SDP 5.12.1 regenerating executable software 5.13.2, 5.13.7; SPS 3.2

(see Software Version Description)

version descriptions

```
firmware 1.2.2, 3.21, 3.38, 3.43; SPS 5.2; STP 3.x.2
Firmware Support Manual (FSM) 5.13.6.2, 6.2, Fig 6,
Fig 9-12, Fig 16, Fig 17; FSM; SDP 5.13.6
forward engineering 3.29, Fig 12
```

general requirements of MIL-STD-498 4
Government in-house agencies (as developers)
Foreword-4, 1.2.1
Grand Design program strategy. G 3 Fig 7 Fig.

Grand Design program strategy **G.3**, **Fig 7**, Fig 8, Fig 9

Hardware Configuration Item (HWCI) **3.22**, 3.24, 5.10; SDP 5.10; SRS 3.10.1; SSDD 4, **4.1**; SSS 3.10.1 hardware-software systems 1.2.4.1, 1.2.4.2, Fig 14; SSDD 3; SSS 3.9, 3.10, 3.12

#### implementation

(see software implementation and unit testing)
Incremental program strategy Foreword-3, **G.3**, **Fig 7**,
Fig 8, Fig 10

in-process

in-process and final software product evaluations **5.15.1**; SDP 5.15.1

joint reviews of in-process and final software products 5.18.1

independence

independence in software product evaluation **5.15.3**; SDP 5.15.3

independence in software quality assurance **5.16.3**; SDP 5.16.3

independence in qualification testing **5.9.1**, **5.11.1**; SDP 5.9.1, 5.11.1

Independent Verification and Validation (IV&V) **3.23**, 5.19.5, Fig 9-12; SDP 5.19.5

installation

installation at the support site 5.13.7; STrP 7 installation at user sites 5.12.4, Fig 6, E.4.9, Fig 14; SCOM 4; SDP 5.12.4; SIP; SSS 3.16; SUM 4.1.3; SVD 3.6

software installation planning **5.1.4**, 6.2, Fig 6, E.4.1, Fig 9-13, Fig 15, Fig 17; SDP 5.1.4; **SIP** 

integral software development processes 4.1 integration (see CSCI/HWCI integration and testing, unit integration and testing)

interface 3.24

interface design, Interface Design Description (IDD) 5.4.1, 5.4.2, 5.6.1, 5.6.2, 5.6.3, 6.2, Fig 6, Fig 9-12, Fig 15-17; DBDD 3, 5.x; IDD; SDD 3, 4.3, 5, 5.x, 6; SPS 5.1; SSDD 3, 4.3, 5 interface requirements, Interface Requirements Specification (IRS) 5.3.3, 5.5, 5.9, 5.11, 6.2, Fig 6, Fig 9-12, Fig 15-17; IRS; SRS 3.3, 3.4; SSS 3.3, 3.4; STD 5; STP 6

ISO/IEC DIS 12207 Foreword-6

joint technical and management reviews **3.25**, 4.1, Fig 1 **5.18**, Fig 2-3, Fig 9-12, G.6.3, H.3; SDP 5.18 candidate joint management reviews **Appendix E** 

key decisions (recording rationale for key decisions)
3.34, **4.2.6**, 5.2.4; all DIDs: Notes section;
SDP 4.2.6
key word listing in MIL-STD-498 **6.8** 

key terms (mapping of key MIL-STD-498 terms to DOD-STD-2167A, DOD-STD-7935A) I.3, **Fig 14** 

licenses, licensing B.3, Fig 3; STP 3.x.4; STrP 3.2, 3.3, 3.4 (also see data rights) life cycle Foreword-4, Fig 2, Fig 5, G.2; SDP 3 logistics SRS 3.15; SSS 3.15 (also see Continuous acquisition and life-cycle support (CALS))

maintenance Foreword-4, 1.2.1, 1.2.4.3, 3.33, 3.41,
Fig 14 (also see software support)
management indicators
(see software management indicators)

management review 5.1.6; SDP 5.1.6 metrics (see software management indicators)

non-deliverable software products 1.2.2, **3.26**, **5.2.5**; SDP 5.2.5

Notes 6; all DIDs: Notes section

operational concept, Operational Concept Description (OCD) **5.3.2**, 6.2, Fig 3, Fig 4, Fig 6, E.4.2, Fig 9-12, Fig 15-17; **OCD**; SDP 5.3.2 operational concept reviews **E.4.2** 

packaging, packaging requirements 5.14.5; SDP 5.14.5; SPS 3.3; SRS 3.17; SSS 3.17; STrP 7 participate (interpretation of "participate" in MIL-STD-498) 1.2.4.2 participation in system-level activities

5.1.3, 5.3, 5.4, 5.10, 5.11, 5.13.5, D.3; SDP 5.3, 5.4, 5.10, 5.11

planning (see build planning, project planning, software development planning, software installation planning, software transition planning, test planning)

priority classifications for problem reporting 5.17.2,

C.1, **C.4**, **Fig 5**, F.3 (also see corrective action) privacy **4.2.4.3**, **5.19.3**, B.3, E.4.11, Fig 9-12; all DIDs 1.3; COM 3.2.4; DBDD 3, 4.x, 5.x;

FSM 3.x.5; IDD 3.x; IRS 3.x, 3.y; OCD 3.3, 5.3; SCOM 3.2, 3.4, 3.6, 5.5.x; SDD 3, 4.3.x; SDP 3, 4.2.4.3, 5.19.3; SIOM 3.2, 3.4, 3.6, 4.2.1, 4.3.1, 4.3.2; SIP 3.7, SRS 3.3.x, 3.8, 3.18; SSDD 3,

3.6, 4.1.2; SVD 3.1, 3.2, 3.6 (also see assurance) problem reporting, problem/change reports 5.3.1,

5.14.3, 5.15.2, 5.16.2, **5.17.1**, 5.17.2, Fig 2, **Appendix C, Fig 4, Fig 5**, F.3; SDP 5.17.1;

**Appendix C**, Fig 4, Fig 5, F.3; SDP 5.17.1; STR 3.1, 4.x.2.y; SVD 3.3, 3.7

process improvement **5.19.7**, Fig 9-12; SDP 5.19.7 program (computer program) **3.10** 

```
program strategies Appendix G, Fig 7, Fig 8,
      Fig 9-11, H.4; SDP 3
programming languages 3.29, 4.2.2, 5.7.1, Fig 2;
      DBDD 5.x; SDD 5.x; SDP 4.2.2; SRS 3.12;
       SSS 3.12
      (also see Computer Programming Manual)
project planning 4.1. Fig 1. 5.1. Fig 3. Fig 6.
      Fig 9-13; SDP 1.4, 5.1; SIP 1.4; STP 1.4;
       STrP 1.4 (also see software development planning)
project-unique identifiers 5.14.1;
      DBDD 3, 4, 4.x, 5, 5.x; IDD 3, 3.1, 3.x;
      IRS 3, 3.1, 3.x; SDD 3, 4, 4.1, 4.3.1, 4.3.x, 5, 5.x;
      SRS 3, 3.3.1, 3.3.x; SSDD 3, 4, 4.1, 4.3.1, 4.3.x;
       SSS 3, 3.3.1, 3.3.x; STD 3.x, 4.x, 4.x.y;
       STP 4.2.x, 4.2.x.y; STR 4.x, 4.x.2.y, 4.x.3.y
prototypes 5.3.1, G.6.1, Fig 11, Fig 13
qualification methods IRS 3, 4; SPS 4; SRS 3, 4;
       SSS 3, 4; STP 4.2.x.y
qualification testing 3.28, 3.43, 5.2.2, 5.4.1, 5.9, 5.11
       (also see CSCI qualification testing,
       system qualification testing)
quality assurance (see software quality assurance)
quality factors (reliability, maintainability, etc.)
       B.3; DBDD 3; OCD 3.3, 5.3; SDD 3; SRS 3.11;
      SSDD 3; SSS 3.11
rationale (recording rationale) 3.34, 4.2.6, 5.2.4;
       all DIDs: Notes section; SDP 4.2.6
record (interpretation of "record" in MIL-STD-498)
       1.2.4.4
redocumentation 3.29, Fig 12
reengineering Foreword-4, 1.2.1, 1.2.4.3, 3.29, 3.33,
      G.5, Fig 12; SDD 4.1; SSDD 4.1
requirement (definition of requirement) 3.30
requirements analysis (see software requirements analysis,
       system requirements analysis, traceability)
resource utilization
       (see computer hardware resource utilization)
restructuring 3.29, Fig 12
retargeting 3.29, Fig 12
reuse, reusable software products Foreword-4, 1.2.1,
       1.2.4.3, 3.31, 3.33, 4.2.3; SDP 4.2.3
   developing reusable software products 4.2.3.2;
          SDP 4.2.3.2; SDD 4.1; SSDD 4.1
   evaluating reusable software products 4.2.3.1,
          B.3; SDP 4.2.3.1
   incorporating reusable software products
          Foreword-3, 3.12, 4.2.3.1, Appendix B, Fig 3;
          all DIDs: 10.1.i; SDP 4.2.3.1; SDD 4.1;
          SSDD 4.1
reverse engineering 3.29, Fig 12
reviews (see joint technical and management reviews)
revision and retesting 5.7.4, 5.8.3, 5.9.6, 5.10.3,
      5.11.6; SDP 5.7.4, 5.8.3, 5.9.6, 5.10.3, 5.11.6;
       STD 4.x.y, 4.x.y.3, 5; STP 4.1.3, 5
risk management 5.18.1, 5.18.2, 5.19.1, B.3, Fig 5,
      G.4, Fig 8-12; SDP 4, 5, 5.19.1
```

```
safety 4.2.4.1, Fig 2, B.3, Fig 5, E.4.11; COM 3;
       DBDD 3, 5.x; FSM 3.x.6; IDD 3.x; IRS 3.x, 3.v;
       OCD 3.3, 5.3; SCOM 4, 5; SDD 3, 4.3.x;
       SDP 4.2.4.1; SIOM 4, 6; SIP 4.x.5, 5.x.2;
       SRS 3.3.x, 3.7, 3.18; SSDD 3, 4.3.x;
       SSS 3.3.x, 3.7, 3.18; STD 3, 4; STP 4.2.x.y;
       STrP 3.1; SUM 4, 5; SVD 3.6
       (also see assurance)
schedules 3.34; SDP 3, 6, 7.2; SIP 3.1, 4.x.1, 5.x.1;
       STP 5; STrP 5, 7
   cost/schedule reporting, cost/schedule risks
          5.18.1, 5.18.2, 5.19.1, 6.6, B.3, Fig 5
   quidance on scheduling activities G.6.4
   guidance on scheduling deliverables H.4
scope of MIL-STD-498 1
security 4.2.4.2, 5.19.3, Fig 2, B.3, Fig 5, E.4.11,
       Fig 9-12; all DIDs 10.1.c, 1.3; COM 3.2.4;
       DBDD 3, 4.x, 5.x; FSM 3.x.5; IDD 3.x; IRS 3.x,
       3.y; OCD 3.3, 5.3; SCOM 3.3, 3.4.1, 3.4.2, 3.7,
      5.5.x; SDD 3, 4.3.x; SDP 3, 4.2.4.2, 5.19.3, 7.2;
       SIOM 3.2, 3.4, 3.6, 4.2.1, 4.3.1, 4.3.2; SIP 3.7,
      4.x.2; SRS 3.3.x, 3.8, 3.18; SSDD 3, 4.3.x;
       SSS 3.3.x, 3.8, 3.18; STD 3, 4; STP 3.x.1, 3.x.2,
       3.x.3, 4.2.x.y; STrP 3.1-3.5; SUM 3.2, 3.4, 3.6,
      4.1.2; SVD 3.1, 3.2, 3.6 (also see assurance)
software 3.32, et al
Software Center Operator Manual (SCOM) 5.12.3.3,
       6.2, Fig 6, Fig 9-12, Fig 15, Fig 17; SCOM
       (also see Software Input/Output Manual,
       Software User Manual)
software configuration management 3.12, 4.1, Fig 1,
       5.14, Fig 2, Fig 3, Fig 9-12; SDP 5.14
   configuration audits 5.14.4; SDP 5.14.4
   configuration control, author control, project-level
          control, acquirer control 5.14.1, 5.14.2, 5.14.3,
          5.15.2, 5.16.2, 5.17.1, 5.17.2, F.3; SDP 5.14.2
   configuration identification 5.14.1; SDP 5.14.1
   configuration status accounting 5.14.3; SDP 5.14.3
   packaging, storage, handling, and delivery (of
          software products) 5.14.5; SDP 5.14.5
software design, Software Design Description (SDD)
       3.17, 3.39, 3.45, 4.1, 4.2.6, Fig 1, 5.2.4, 5.6, 5.7,
       5.9.1, 5.11.1, 6.2, Fig 2, Fig 4, Fig 6, F.3, Fig 9-12,
       Fig 15-17; DBDD 5; SDD; SDP 5.6; SPS 5.1
       (also see "as built" design descriptions,
       behavioral design, CSCI architectural design,
       CSCI detailed design, CSCI-wide design decisions,
       Database Design Description,
       Interface Design Description,
       system architectural design,
       System/Subsystem Design Description,
       system-wide design decisions)
   software design reviews E.4.6
   software design standards 4.2.2, D.4.7;
       DBDD 3, 4, 5; IDD 3; SDD 3, 4, 5; SDP 4.2.2;
       SPS 5.3; SSDD 3, 4
software development (meaning of term "software
       development" in MIL-STD-498) Foreword-4, 1.2.1,
```

3.33

```
software development environment 1.2.2, 4.1, Fig 1, 5.2,
       5.14.1, Fig 2, Fig 3, E.4.10, Fig 9-13; SDP 5.2
       (also see software engineering environment,
      testing - software test environment)
software development files (SDF) 3.34, 5.2.4, 5.7.2,
      5.7.4, 5.7.5, 5.8.1, 5.8.3, 5.8.4, 5.9.4, 5.9.6, 5.10.1,
      5.10.3, 5.10.4, 5.11.4, 5.11.6, Fig 3,
      Fig 6; SDP 5.2.4
software development library (SDL) 3.35, 5.2.3, Fig 3;
       SDP 5.2.3
software development methods Foreword-5, 4.2.1;
       SDP 4.2.1
software development planning, Software Development
       Plan (SDP) 1.2.4.2, 4.1, 5.1.1, 5.14.2, 5.16.1,
       5.16.2, 5.17.1, 5.17.2, 5.19.1, 5.19.2, 5.19.7, 6.2,
      Fig 2, B.3, Fig 4, Fig 6, D.4.7, E.4.1,
      Fig 9-13, G.6.3, H.4, Fig 15-17; SDP
software development process 3.36, 4.1, Fig 1, 5.19.1,
       5.19.2, 5.19.7, 6.5, Fig 2, Appendix G, H.4
software engineering environment 1.2.2, 3.37, 3.38,
      4.2.7, 5.2.1, 5.2.3, Fig 13; SDP 5.2.1; CPM 3
software implementation and unit testing 4.1, Fig 1,
       5.7, 5.9.1, 5.11.1, Fig 3, Fig 6, Fig 9-12, Fig 14;
       SDP 5.7
Software Input/Output Manual (SIOM) 5.12.3.2, 6.2,
       Fig 6, Fig 9-12, Fig 15, Fig 17: SIOM
       (also see Software Center Operator Manual,
       Software User Manual)
software installation planning, Software Installation Plan
      (SIP) 5.1.4, 6.2, Fig 4, Fig 6, E.4.1, Fig 9-13,
      Fig 15, Fig 17; SDP 5.1.4; SIP
software maintenance (see software support)
software management indicators Foreword-3, 5.19.2,
      Fig 2, Appendix F, Fig 9-12; SDP 5.19.2
software plan reviews E.4.1
software products 1.2.1, 3.16, 3.26, 3.31, 3.39, et al
       (also see standards for software products)
software product evaluation 4.1, Fig 1, 5.15, 5.16.1,
       Fig 2, Fig 3, Appendix D, Fig 6, Fig 9-12; SDP 5.15
   independence in software product evaluation
          5.15.3; SDP 5.15.3
   in-process and final software product evaluations
          5.15.1; SDP 5.15.1
   software product evaluation criteria 5.15.1, 5.18.1,
          Fig 6, D.4; SDP 5.15.1
   software product evaluation records 5.15.2;
          SDP 5.15.2
   software products subject to evaluation D.3, Fig 6
Software Product Specification (SPS) 5.12.1, 5.13.1,
      5.13.2, 5.13.4, 5.13.6, 6.2, Fig 6, E.4.10, Fig 9-12,
      Fig 15-17; SPS
software quality 3.40
```

```
software quality assurance 4.1, Fig 1, 5.16, Fig 2,
       Fig 3, Fig 9-12; SDP 5.16
   independence in software quality assurance 5.16.3;
          SDP 5.16.3
   software quality assurance evaluations 5.16.1;
          SDP 5.16.1
   software quality assurance records 5.16.2:
          SDP 5.16.2
software requirements, Software Requirements
       Specification (SRS) 5.5, 5.9, 6.2, Fig 2-4, Fig 6,
       Fig 9-12, Fig 15-17; SRS; STP 6
       (also see CSCI requirements)
   software requirements analysis 4.1, Fig 1, 5.5,
          Fig 3, Fig 9-12; SDP 5.5
   software requirements review E.4.5
software support Foreword-3, 3.35, 3.41, 3.44, 4.2.6,
       5.2.3, 5.2.5, 5.13.4, Fig 2, Fig 3, Fig 6, Fig 14;
       SPS 5; SRS 3.15; SSS 3.15; STrP
       (also see maintenance)
   support agency 3.44, 4.2.6 5.1.5, 5.13, 5.13.4,
          5.13.7, E.4.10, G.6.1, Fig 13;
          OCD 3.6, 5.5, 7.1, 7.2, 7.3
   support concept 3.12, 5.1.5; OCD 3.5, 5.5
   support manuals 5.13.6, Fig 4, Fig 6, E.4.10;
          SDP 5.13.6; STrP 3.2, 3.3, 3.4
   support site 5.13.1-5.13.3, 5.13.7;
          SDP 5.13.3, 5.13.7
   supportability reviews E.4.10
software systems 1.2.4.1, 1.2.4.2, 3.42, Fig 14;
       SSS 3.9, 3.10
software testing (see testing)
software transition 3.44
   software transition planning, Software Transition Plan
          (STrP) Fig 1, 5.1.5, 6.2, Fig 4, Fig 6, E.4.1,
          Fig 9-12, Fig 15-17; SDP 5.1.5; STrP
   software transition (preparing for) 4.1, Fig 1, 5.13,
          Fig 3, Fig 9-12; SDP 5.13
software unit 3.24, 3.45, 5.2.4, 5.6, 5.7, 5.8, 5.13.4,
       5.14.1, B.4, Fig 3, Fig 6, F.3, G.6.4, Fig 14, Fig 15,
       Fig 17; DBDD 5, 5.x, 6;
       SDD 3, 4.1, 4.2, 4.3, 4.3.1, 5, 5.x, 6; SPS 5.4, 6;
       SRS 3.12 (also see testing)
software use (preparing for) 4.1, Fig 1, 5.12, Fig 3,
       Fig 9-12
   software usability reviews E.4.9
Software User Manual (SUM) 5.12.3, 5.12.3.1, 6.2,
       Fig 2, Fig 3, Fig 4, Fig 6, E.4.9, Fig 9-12, Fig 15-17;
       SDP 5.12.3; SIP 3.5, 4.x.6, 5.x.2, 5.x.3;
       STrP 3.2-3.4; SUM (also see Software Center
       Operator Manual, Software Input/Output Manual)
Software Version Description (SVD) 5.12.2, 5.13.3,
       6.2, Fig 3, Fig 6, D.4.1, E.4.9, E.4.10, Fig 9-12,
       Fig 16, Fig 17; SDP 5.12.2, 5.13.3; SVD
       (also see version/revision/release)
source code, source files 3.29, 5.7.1, 5.12.1, 5.13.2,
       5.13.4, B.3, Fig 3, Fig 4, Fig 6, F.3;
       SDP 5.7.1, 5.13.2; SPS 3.2, 3.3, 5.1; SVD 3.2
```

delivery of source files SPS 3.2

- staffing F.3, Fig 8; OCD 3.4, 5.4, 7.2; SDP 7; SIP 3.5, 3.6, 4.x.4; STP 3.x.6, 3.x.7; STrP 3.5 standardization documents related to MIL-STD-498 Fig 2 standards for software products 4.2.2, SDP 4.2.2; SPS 5.3 (also see code standards, software design standards)
- states and modes of operation COM 3.2; DBDD 3, 4, 5; IDD 3; IRS 3; OCD 3.3, 5.3, 6, 7.1, 7.2; SCOM 3.5; SDD 3, 4, 5; SIOM 3.5; SRS 3.1; SSDD 3, 4; SSS 3.1; SUM 3.5
- Statement of Work (SOW) 1.2.1, 6.5, 6.7, Fig 6, D.4.5, D.4.10, G.6.3
- subcontractor, subcontractor management Foreword-4, 1.2.1, 3.5, 4.2.7, 5.4.1, **5.19.4**; SDP 4.2.7, 5.19.4
- subsystem 1.2.4.1, 5.2.4, 5.3.3, E.4.3, E.4.4; SSDD; SSS (also see system/subsystem)
- support (of software) (see software support, software transition planning)
- system (also see operational concept) interpretation of "system" in MIL-STD-498 1.2.4.1, Fig 14
  - system architectural design 3.4, **5.4.2**, Fig 3, Fig 4, Fig 6, E.4.4; SDP 5.4.2, 5.13.5; SSDD 4
  - system design **3.17**, 4.1, Fig 1, **5.4**, 5.13.5, Fig 3, Fig 4, E.4.4, Fig 9-12; SDP 5.4, 5.13.5 system qualification testing **3.28**, 3.43, 4.1, Fig 1,
  - 5.1.3, 5.2.2, **5.11**, **5.11.5**, Fig 3, Fig 6, E.4.7, E.4.8, Fig 9-13; IRS 4; SDP 5.11; SSS 4; STD; STP; STR
  - system requirements **5.3.3**, 5.4.2, 5.5, 5.11.3, Fig 3, Fig 4, Fig 6; DBDD 3, 4, 6; IDD 4; SDP 5.3.3; SSDD 3, 4, 4.1, 5; STD 4.x.y.1, 5; STP 6 (also see Interface Requirements Specification, System/Subsystem Specification)
  - system requirements analysis 4.1, Fig 1, **5.3**, Fig 3, Fig 9-12; SDP 5.3
  - system test planning 5.1.3; STP
  - system-wide design decisions 3.6, **5.4.1**, 5.10.1, Fig 3, Fig 6, E.4.4; SDP 5.4.1; SSDD 3, 4.1
  - System/Subsystem Design Description (SSDD) **5.4.1**, **5.4.2**, **5.13.5**, 5.13.6, 6.2, Fig 6, Fig 9-12, Fig 15-17; **SSDD**
  - system/subsystem design reviews **E.4.4**system/subsystem requirements reviews **E.4.3**System/Subsystem Specification (SSS) **5.3.3**, 5.11,
    6.2, Fig 6, Fig 9-12, Fig 15-17; **SSS**
- tailoring MIL-STD-498 and its DIDs Foreword-9, 1.2.2, **1.2.3**, 5.12.1, **6.5**, Fig 2, G.6, G.6.3, H.3, **H.6**; all DIDs: 10.1.f
- target computer system (testing on) **5.9.2**, **5.11.2**; SDP 5.9.2, 5.11.2
- testing Fig 2, D.4.13; **STD**; **STP**; **STR** advance notice of qualification testing 5.9.3, 5.9.6, 5.11.3, 5.11.6
  - CSCI/HWCI integration and testing 4.1, Fig 1, **5.10**, Fig 3, Fig 6, Fig 9-12; SDP 5.10

- CSCI qualification testing **3.28**, 3.43, 4.1, Fig 1, 5.1.2, 5.2.2, **5.9**, **5.9.5**, Fig 3, Fig 6, E.4.7, E.4.8, Fig 9-13; IRS 4; SDP 5.1.2, 5.9; SRS 4; STD; STP; STR
- developer-internal testing 3.34, 5.4.1, 5.8, 5.9, 5.10, 5.11; SDP 5.9.4, 5.11.4
- dry run of qualification testing **5.9.4**, **5.11.4**, Fig 6, D.4.2
- revision and retesting **5.7.4**, **5.8.3**, **5.9.6**, **5.10.3**, **5.11.6**; SDP 5.7.4, 5.8.3, 5.9.6, 5.10.3, 5.11.6; STD 4.x.y.3, 4.x.y.5; STP 4.1.3, 5
- Software Test Description (STD) **5.9.3**, **5.11.3**, 6.2, Fig 2, Fig 4, Fig 6, D.4.2, E.4.7, Fig 9-12, Fig 15-17; **STD**
- software test environment 1.2.2, 3.37, **3.43**, 4.2.7, **5.2.2**, Fig 3, E.4.7, Fig 13; SDP 5.2.2; STP 3; STR 3.2
- software test planning, Software Test Plan (STP) **5.1.2**, **5.1.3**, 6.2, Fig 4, Fig 6, E.4.1, Fig 9-12, Fig 15-17; SDP 5.1.2, 5.1.3; **STP**
- Software Test Report (STR) **5.9.7**, **5.11.7**, 6.2, Fig 4, Fig 6, D.4.2, E.4.8, Fig 9-12, Fig 15-17; SDP 5.9.7, 5.11.7; **STR**
- system qualification testing **3.28**, 3.43, 4.1, Fig 1, 5.1.3, 5.2.2, **5.11**, **5.11.5**, Fig 3, Fig 6, E.4.7, E.4.8, Fig 9-13; IRS 4; SDP 5.11; SSS 4; STD; STP; STR
- target computer system (testing on) **5.9.2**, **5.11.2**; SDP 5.9.2, 5.11.2
- test classes (timing, erroneous input, maximum capacity) STP 4.1.2, 4.2.x.y
- test information for developer-internal testing (test cases, test descriptions, test procedures, test results) 3.34, 3.39, 5.2.4, 5.7.2, 5.8.1, 5.10.1, Fig 2-4, Fig 6, D.4.2
- test readiness reviews **E.4.7**
- test results reviews E.4.8
- unit testing **5.7**, Fig 3, F.3, Fig 9-12; SDP 5.7
- unit integration and testing 4.1, Fig 1, **5.8**, Fig 3, F.3, Fig 9-12; SDP 5.8
- witnessed testing 5.9.4, 5.11.4; STR 5
- traceability 5.4.2, 5.5, 5.6.2, 5.9.3, 5.11.3, 5.13.4; DBDD 6; IDD 4; IRS 3, 5; SDD 6; SPS 5.4, 6;
  - SRS 3, 5; SSDD 5; SSS 3, 5; STD 4.x.y.1, 5; STP 4.2.x.y, 6
- training 5.1.4, Fig 2, Fig 3; OCD 7.1, 7.2; SIP 3.4, 3.5; SRS 3.14; SSS 3.14; STrP 5, 7
  - support agency training 5.13.7; STrP 5, 7 user training 5.12.4; SIP 3.4, 3.5; STP 3.x.8
- transition (of software) (see software transition) translation **3.29**, Fig 12
- unit, unit testing, unit integration and testing (see software unit, testing) user manuals (see software user manuals)

version/revision/release 3.7, 5.14.1-5.14.3, B.3; all DIDs: 10.1.c; DBDD 3, 5.x; FSM 3.x.4; SDD 4.1, 4.3.1; SDP 4.2.2, 5.17.1; SIP 4.x.2; SPS 5.2; SRS 3.3.1, 3.10.3; SSDD 4.1, 4.3.1; SSS 3.3.1, 3.10.3; STR 5; STrP 3.2-3.4; **SVD**  Work Breakdown Structure (WBS) 6.6, Fig 2

#### Custodians:

Army - SC

Navy - EC

Air Force - 10

DISA - DC

DLA - DH

Preparing Activity:

Navy - EC

(Project IPSC-0230)

#### **Review Activities:**

OSD - SO, IR, NT

Army - AR, CR, MI, AV

Navy - AS, SH, SA, TD, OM, MC

Air Force - 02, 06, 11, 13, 17, 19

DMA - MP

DNA - DS

NSA - NS

#### Civil Agency coordinating activities:

NASA - NA

DOT - FAA, USCG

COM - NIST

CIA

#### Other DoD activities:

**DSMC** 

SEI

#### Agencies other than US Government:

DND Canada

DoD Germany

MoD UK

US Industry - CODSIA

## STANDARDIZATION DOCUMENT IMPROVEMENT PROPOSAL

#### INSTRUCTIONS

- 1. The preparing activity must complete blocks 1, 2, 3, and 8. In block 1, both the document number and revision letter should be given.
- 2. The submitter of this form must complete blocks 4, 5, 6, and 7.

3. The preparing activity must provide	de a reply within 30 days from red	eipt of the form.	
NOTE: This form may not be used to requirements on current contracts. C waive any portion of the referenced d	comments submitted on this form	do not constitute	
I RECOMMEND A CHANGE:	1. DOCUMENT NUMBER MIL-STD-498	2. DOCUMENT I	DATE ( <i>YYMMDD</i> ) 941205
3. DOCUMENT TITLE			
	are Development and Docun		
4. NATURE OF CHANGE (Identify paragraph number	er and include proposed rewrite, if possible	. Attach extra sheets a	s needed.)
5. REASON FOR RECOMMENDATION			
6. SUBMITTER			
a. NAME (Last, First, Middle Initial)	b. ORGANIZATI	ON	
c. ADDRESS (Include Zip Code)		(Include Area Code)	7. DATED SUBMITTED
	(1) Commercia	ı	(YYMMDD)

## 8. PREPARING ACTIVITY

b. TELEPHONE (Include Area Code) Space & Naval Warfare Systems Command

c. ADDRESS (Include Zip Code)

(1) Commercial (2) AUTOVON (703)602-4491

Defense Quality and Standardization Office

332-4491 IF YOU DO NOT RECEIVE A REPLY WITHIN 45 DAYS, CONTACT:

**SPAWAR 10-12** 2451 Crystal Drive (CPK-5)

a. NAME

5203 Leesburg Pike, Suite 1403, Falls Church, VA 22041-3466 Arlington, VA 22245-5200 Telephone (703)756-2340 AUTOVON 289-2340

(2) AUTOVON (if applicable)

**DD Form 1426, OCT 89** 

Previous editions are obsolete